Spec. 7

Set-up Stations

Mobile Stainless Steel



Model 4612 (Shown in Hard Rock Maple finish)



Add Organization And Enhance The Appearance Of Dining Areas

Benefits

- Add attractive service functionality to patios and indoor dining areas
- Easy mobility to provide dining room flexibility

Features

- Stainless stell welded construction
- Sealed disposal recepticle for waste liquids
- Choice of stainless steel or laminate exterior finishes
- Concealed casters provide built-in look
- Open and concealed storage

Casters

All-swivel 5" cushion tread



Liquid disposal and waste chute



Sealed 7-gallon waste liquid recepticle

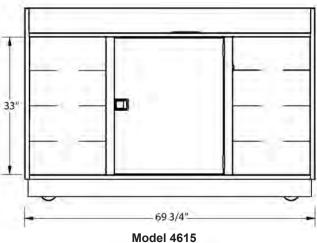
Specifications:

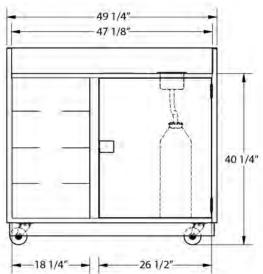
Unit shall be of welded stainless steel construction and shall have 20-gauge sides and18-gauge top. Interior compartment floor shall be 18-gauge stainless steel. Top shall have 6" high wall on three sides. Open compartment(s) shall include three sets of adjustable-height universal ledges to accommodate bus tubs or various trays. Unit top shall feature a refuse chute and drop-in stainless steel drainage sink for liquid waste. Sink shall drain to a sealed 7-gallon polyethylene waste liquid receptical. Enclosed compartment shall include space for liquid recepticle and waste bin (bin not included). Hinged compartment door shall have recessed paddle latch. 5" all-swivel casters with cushion tread wheels shall recessed/hidden and shall be fastened to a glavanized steel dolly frame for extra strength.

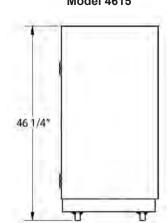


Lakeside Manufacturing, Inc. 4900 West Electric Avenue • West Milwaukee, WI 53219 U.S.A. 800-558-8565 • 414-902-6400 • Fax 414-902-6446 • www.eLakeside.com

7/8" 23' **Model 4610**







Product Information:

Model	Overall Size			Encl. Compartment			Open Compartment(s)			Exterior	Case Wt.
	W	D	Н	W	D	Н	W	D	Н	Finish	Lbs. (Kg)
4610	491/4"	23"	461/4"	261/2"	213/4"	33"	181/4"	21¾"	33"	Stainless	355
	(1251	584	1175)	(673	552	838)	(464	552	838)	Steel	(161)
4612	491/4"	23"	461/4"	261/2"	213/4"	33"	181/4"	213/4"	33"	Laminate	362
	(1251	584	1175)	(673	552	838)	(464	552	838)		(164)
4615	69¾"	23"	461/4"	261/2"	213/4"	33"	181/4"	21¾"	33"	Stainless	377
	(1272	584	1175)	(673	552	838)	(464	552	838)	Steel	(171)
4618	69¾"	23"	55"	261/2"	213/4"	33"	181/4"	213/4"	33"	Laminate	384
	(1272	584	1397)	(673	552	838)	(464	552	838)		(174)

Dimensions in () denote metric milimeters, unless otherwise noted.

Accessories:

☐ 23-gal. poly waste bin (20" x 11" x 30") ____

Available Laminate Finishes



□ Beige Suede

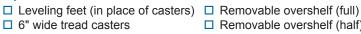


☐ Hard Rock









- □ Removable overshelf (half)
- □ Plumbed sink with faucet

□ Black





Lakeside Manufacturing, Inc. 4900 West Electric Avenue • West Milwaukee, WI 53219 U.S.A. 800-558-8565 • 414-902-6400 • Fax 414-902-6446 • www.eLakeside.com

☐ Green