# Condi-Express®

# Mobile With Stainless Steel Base



Model 70550

## **Add Mobility And Flexibility To Condiment Serving**

## **Benefits**

- Relieves conjection in high-volume serving operations
- Provides clean and convenient service
- Eliminates waste and reduces labor

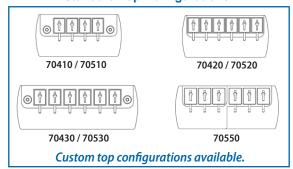
#### **Features**

- Stainless steel welded base with sliding doors and compartment shelf
- Easy-to-use hand-operated pumps
- Pumps use 1.5 gal. (6L) sealed condiment pouches
- Light gray laminate top
- Four standard top configurations
- Choice of laminate exterior finishes

## Casters

All-swivel 5" cushion tread, 2 with brakes

## **Standard Top Configurations**



### **Specifications:**

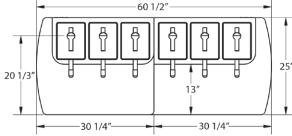
\_\_\_\_ Condi Express and shall have a stainless steel base cabinet with laminate Unit shall be Lakeside model exterior and stainless steel interior for ease of cleaning and sanitation. Light gray laminate top shall feature drop-in pump type condiment dispensers. Dispensers shall accept sealed 1.5-gallon (6L) condiment pouches with 16mm fitment, and feature easy-to-adjust portion control, reducing yield in ¼ oz (7mL) increments. The pump system shall achieve up to 98% product evacuation. Interior cabinet shall include an additional stainless steel shelf for added storage surface. Cart shall have 4 each, 5" (127mm) Lake-Glide® cushion tread casters, all-swivel, 2 ea. with brakes, fastened to a 18 ga. stainless steel dolly for extra strength.

Models 70410, 70430, 70510, 70530: Shall have drop-in countertop dispensers for portion cups.

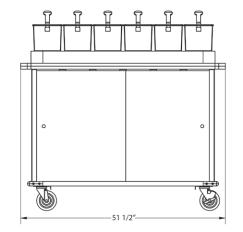
Model 70550: Shall feature dual-height laminate top with 36" and 31" serving heights.

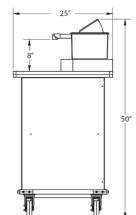


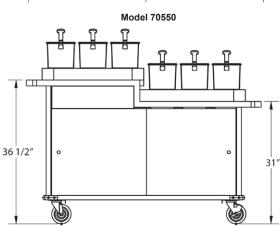
Lakeside Manufacturing, Inc. 4900 West Electric Avenue • West Milwaukee, WI 53219 U.S.A. 800-558-8565 • 414-902-6400 • Fax 414-902-6446 • www.eLakeside.com



#### Model 70520








### **Model Information:**

Model	Description	Counter Height	Top Size		Overall Size			Case Wt.
wodei			W	D	W	D	Н	Lbs. (Kg)
70510	4 Ea. Pumps	36½" (927)	25"	51½"	25"	51½"	50"	200
	2 Ea. Cup Disp.		(635	1308)	(635	1308	1270)	(91)
70520	6 Ea. Pumps	36½" (927)	25"	69½"	25"	51½"	50"	205
			(635	1765)	(635	1308	1270)	(95)
70530	6 Ea. Pumps	36½" (927)	25"	691/2"	25"	691/2"	50"	275
	2 Ea. Cup Disp.		(635	1765)	(635	1765	1270)	(125)
70410	4 Ea. Pumps	24" /707\	25"	51½"	25"	51½"	441/2"	195
	2 Ea. Cup Disp.	31" (787)	(635	1308)	(635	1308	1130)	(88)
70420	6 Ea. Pumps	31" (787)	25"	691/2"	25"	51½"	441/2"	202
			(635	1765)	(635	1308	1130)	(91)
70430	6 Ea. Pumps	31" (787)	25"	69½"	25"	69½"	441/2"	270
	2 Ea. Cup Disp.		(635	1765)	(635	1765	1130)	(122)
70550	6 Ea. Pumps	31" (787)	25"	59"	25"	59"	50"	260
	Dual Disp. Ht.	36½" (927)	(635	1500)	(635	1500	1270)	(118)
Dimensions in () denote metric milimeters, unless otherwise noted. Please specify laminate choice. Overall width with optional double-sided serving top is 32" (813).								



**Optional Double-sided Top** 





**Optional Round** Dispenser Shroud

Optional Stainless Steel Dispenser Shroud

## **Available Laminate Finishes**













**Options:** ☐ Stainless steel dispenser shrouds □ Round dispenser shrouds

■ Double-sided serving top





□ Gray Sand











□ Purple



Lakeside Manufacturing, Inc. 4900 West Electric Avenue • West Milwaukee, WI 53219 U.S.A. 800-558-8565 • 414-902-6400 • Fax 414-902-6446 • www.eLakeside.com