Hydration Cart

Self-Serve Stainless Steel





Offer Hydrating Beverages And Healthy Snacks To Residents And Visitors

Benefits

- Provide healthy beverages and snacks in various locations
- Rolls easily to serving location
- Attractive presentation encourages fluid consumption

Features

- Stainless steel welded construction with laminate top and decorative exterior
- Plenty of concealed and open storage
- Choice of standard or custom finishes and graphics
- Top rails hold objects securely
- Extended sturdy HDPE base
- Rolled easily against a wall for convenient self-service

Casters

All-swivel 5" cushion tread, 2 with brakes



Optional recessed front compartment



Reverse side with optional fixed stainless steel shelves

Specifications:

Unit shall be Lakeside model ______ (8713, 8715) to be of welded stainless steel construction. Unit base shall be of 1" thick high-density polyethylene and shall extend to become a perimeter bumper. Top shall be 1" black laminate with a 4" stainless steel rail across the back length and round back corners. Front corners shall be open and feature three (six on model 8715) open storage compartments. Front and back panels shall be available in a choice of standard or custom laminate finishes. Unit back shall have access to enclosed stainless steel storage compartment. Cart shall have 4 each, 5" (127mm) all-swivel Lake-Glide® cushion tread casters, two with brakes. Casters shall be fastened to a galvanized steel dolly for extra strength.



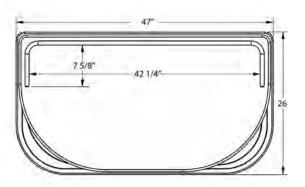
Lakeside Manufacturing, Inc. 4900 West Electric Avenue • West Milwaukee, WI 53219 U.S.A. 800-558-8565 • 414-902-6400 • Fax 414-902-6446 • www.eLakeside.com

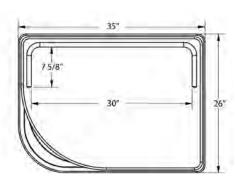
Lit# HCSS 0914

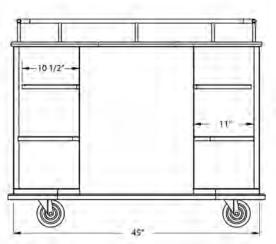
Lakeside reserves the right to modify specifications or discontinue models without prior notification.

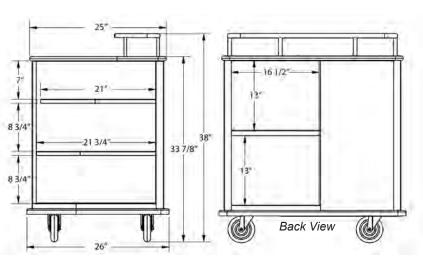
Hydration Cart

Self-Serve Stainless Steel









Model 8715 Model 8713

Model Information:

B./I	Model	Description	Top Height	Corner Compartments			Overall Size			Case Wt.
IVI				W	D	L	W	D	Н	Lbs. (Kg)
	8713	Compact,	337/8"	13½"	27½"	83/4"	35"	26"	38"	108
°		3 Ea. Corner Shelves	(860)	(343	572	222)	(889	660	965)	(50)
	8715	Full Size,	337/8"	131/2"	27½"	83/4"	47"	26"	38"	130
L°		6 Ea. Corner Shelves	(860)	(343	572	222)	(1194	660	965)	(59)

Dimensions in () denote metric milimeters, unless otherwise noted. Please specify laminate choice.

Options:

Available Laminate Finishes













☐ Hinged door (reverse side) ☐ Stainless steel shelf (shelves)

☐ Group 2 laminate finish top (black is std.)

□ Recessed front compartment



















Lakeside Manufacturing, Inc. 4900 West Electric Avenue • West Milwaukee, WI 53219 U.S.A. 800-558-8565 • 414-902-6400 • Fax 414-902-6446 • www.eLakeside.com