

leavy-Duty 36" (914mm) Gas Rar	J
	Project uantity

е			

(-4E) Top Series



Model 136-4E

SHORT/BID SPECIFICATION

Range shall be a Montague Legend Model [Specify one]:

- 136-4E, with front-vented 40,000 BTU/hr conventional oven with counterweighted door, porcelainized steel interior, three-position rack guides and one wire pan rack standard
- V136-4E, with indirect-fired 45,000 BTU/hr convection oven with counterweighted door, porcelainized steel interior, five-position rack guides and three wire pan racks standard
- **36-4E**, with open front cabinet base with two shelves;
- M36-4E, with 28" (711mm) high modular stand with stainless steel tubular legs;
- ...a 36" (914mm) wide heavy-duty gas-fired unit with one Even-Heat 20,000 BTU/hr 12" (305mm) wide solid hot top with one-piece cast iron plate; plus two 12" (305mm) heavy-duty cast iron, precision-ground open top grate, over 30,000 BTU/hr lift off star burners, provided with individual burner controls and automatic standing pilots; with stainless steel front and exterior bottom, black painted sides and back, 4" (102mm) high flue riser and 3" (76mm) deep front rail standard; plus all the features listed and options/accessories checked:

RANGE TOP FEATURES:

One 12" wide x 31" deep (305 x 787mm) Hot Top positioned left, with:

- Heavy-duty cast iron precision-ground plate
- Cast iron EVEN HEAT 20,000 BTU/hr burner
- Heat transfer studs cast in plate bottom
- 2" (51mm) side and front flange isolate heat under plate
- Insulating partition between top sections

Two 12" wide x 31" deep (305 x 787mm) open burner tops, positioned right, with:

MODEL GUIDE				
Model No.	Base Style/Type	-4E Range Top		
136-4E	With Standard Oven			
V136-4E	With Convection Oven			
36-4E	With Cabinet Base			
M36-4E	With Modular Stand			

Item No. _

- Heavily ribbed cast iron, surface-ground top grates
- Two large diameter 30,000 BTU/hr lift off star burners with raised ports
- Automatic, standing pilots
- Drip pan positioned under open burners

STANDARD (136-4E MODEL) OVEN FEATURES:

- 26-5/8" wide x 28" deep x 15" high (676 mm x 711 mm x 381 mm) cooking compartment
- Accepts 18" x 26" (457 mm x 660 mm) pans sideways or lengthwise
- Front-venting oven design for more even cooking
- Heavy-duty counterweighted oven door no springs
- Three-position adjustable nickel-plated rack supports, with one rack standard
- Interior panels and door porcelain lined for long life & easy cleaning
- Low-to-500°F (260°C) thermostat mounted in insulated cool zone
- 40,000 BTU/hr cast iron burner with automatic ignition safety pilot

CONVECTION (V136-4E MODEL) OVEN FEATURES:

- 26-5/8" wide x 22-1/4" deep x 15" high (676 x 565 x 381mm) cooking compartment
- Muffled, indirect fired design with blower, for fast-even cooking
- Heavy duty counterweighted oven door no springs
- Five-position adjustable nickel-plated rack supports, with three racks standard
- Interior panels and door porcelain lined for long life & easy cleaning
- Low-to-500°F (260°C) thermostat mounted in insulated cool zone
- 45,000 BTU/hr cast iron burner with automatic ignition safety pilot
- 6' (1829mm) cord with 3-prong plug (grounding NEMA 5-15P)

STANDARD CONSTRUCTION FEATURES:

- Satin finish stainless steel front and exterior bottom with 4" (76mm) deep front rail
- Other surfaces painted black with electrolytic zinc undercoating
- Stainless steel 4" (102mm) rear flue riser standard
- 6" (152mm) adjustable stainless steel legs standard (Except M36-4E Model)
- 28" (711mm) stainless steel tubular legs standard with M36-4E Model
- Cabinet base with sides, back panel and two shelves on 36-4E Model
- 1-1/4" NPT front gas manifold with 1/2 union on each end

AGENCY APPROVALS:

- NSF Listed
- ETL Design Certified to ANSI Z83.11 CSA 1.8
- CE Approved EN 203-1



HDS-12 [Rev. 1/13]

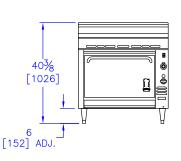
Item No.	

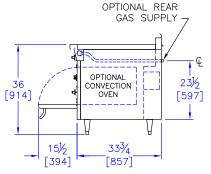
Project			
•			

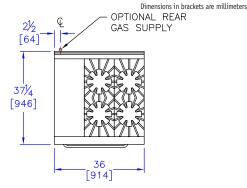
EGEND Heavy-Duty 36" (914mm) Gas Range

Quantity

(-4E) Top Series







FRONT VIEW

RIGHT SIDE VIEW

TOP VIEW

OPTIONS GUIDE:

Open Burner Top Section:

Front 30,000 BTU/hr lift off star burner with a rear solid hot top 15,000 BTU/hr [-59], positioned: ☐ Center ☐ Right & Center Cast Iron Ribbon Grate (for use with 20,000 BTU/ hr burners only) positioned:

☐ Right (1) ☐ Center (1) ☐ Right & Center (2) 20,000 BTU/hr lift off star burner, positioned:

☐ Left (2) ☐ Center (2) ☐ Left & Center (4) ☐ 42" (1067mm) range depth [Add Suffix: **-40**] ☐ 304 stainless steel burner box assembly

Finish:

- ☐ Stainless steel left side panel
- ☐ Stainless steel right side panel
- ☐ Stainless steel back panel ☐ Stainless steel shelves and sides
 - [36-4E Cabinet Model]

Back Panels/Shelves:

☐ 18" (457mm) high back

C:	-1-	مادنما	عاداد
51N	ale	nıan	shelf

- ☐ Double high shelf
- ☐ 6" (152mm) wide stainless steel plate shelf
- ☐ 8" (203mm) wide stainless steel plate shelf

- ☐ Cast iron oven bottom
- ☐ Extra oven racks: ____ea.
- 650°F (343°C) finishing oven with cast iron oven bottom-includes cast iron oven bottom option [see Heavy Duty option page HDS-46]

Manifolds: [Left rear with pressure regulator]:

- ☐ 1" NPT up to 400,000 BTU/hr
- **Manifold Cap:** ☐ left side ☐ right side
- Stainless Manifold Cover:
- ☐ left side ☐ right side

Electrical (V136):

- ☐ 120 V, 1-phase, 60 Hz, 3.4 A (standard, with 6' (1.8m) NEMA 5-15P power cord)
- □ 208-240 V, 1-phase, 60 Hz, 1.7 A

Controls: *Options include 304 stainless steel burner assembly with lift out burner pans (for open tops only) [see Heavy Duty option page HDS-46]

- ☐ *Electronic rangetop pilot ignition; electronic oven control (V136 & 136 ovens only)
- ☐ *Flame failure rangetop safety valves
- □ *Electronic rangetop pilot ignition & flame failure rangetop safety valves; electronic oven control (V136 & 136 ovens only)

General:

- ☐ Casters set of four 5" (127mm) casters
- ☐ Flanged feet with holes

Flex Connector Kit ☐ [1"/NPT]:

- ☐ 3′ (914mm) ☐ 4′ (1219mm)
- Security Options/Prison Package [Consult Factory]

International Approvals:

- ☐ CE Conformite Europeenne EN203-1 Includes flame failure valve option
- ☐ Canadian Approval

INSTALLATION REQUIREMENTS & SHIPPING INFORMATION

- 1. Ovens & ranges must be installed in accordance with local codes or in their absence with the National Fuel Gas Code: ANSI Z223.1; Natural Fuel Gas Code: CAN/CGA-B149.1 or Propane Installation Code: CAN/CGA-B149.2, as applicable. Compliance with codes is the responsibility of the Owner and Installer.
- 2. An adequate ventilation system is required. Refer to National Fire Protection Association Standard No. 96, "Vapor Removal from Cooking Equipment."
- 3. This appliance is intended for commercial use by professionally trained personnel. NOT intended for Residential Use.
- 4. Specify installation elevation: if above 2,000 ft (610m).
- 5. GAS INLET SIZE (All Models): 1-1/4 (32mm) front manifold with 1/2 union on each end provided for battery connection. A properly sized gas pressure regulator must be furnished by the Installer.
- **6.** The incoming gas line pressure into the regulator should be 8"-14" w.c. for natural gas, and 12"-14" w.c. for propane gas.

Minimum Clearances	Combustible Construction	Noncombustible Construction	
From Back Wall*	2" (51mm)	0"	
Left & Right Side	15" (381mm)	0"	
With 6" (152mm) legs	Suitable for installation on combustible floors		

*V136 Models require 2" (51mm) motor clearance at rear. Curb installation requires a minimum toe space depth

of 2" (51mm). Consult factory for details on installing convection oven range bases on curbs.

	Specify Type of Gas:	☐ Natural	☐ Propane	Electrical			Cube
	Gas Delivery Pressure:	6.0" WC	10.0" WC	120V	Shipping	Shipping	(Crated)
Models:	Burners	BTU/hr* (kW)	BTU/hr* (kW)	Amperage	Weight	Class	`ft³/m³´
136-4E	6	180,000 (52.8)	180,000 (52.8)		559 lbs (153 kg)	85	32/.9
V136-4E	6	185,000 (54.2)	185,000 (54.2)	3.4	580 lbs (263 kg)	85	32/.9
36-4E	5	140,000 (41)	140,000 (41)		380 lbs (172 kg)	85	27/.75
M36-4E	5	140,000 (41)	140,000 (41)		335 lbs (152 kg)	85	18/.5

Entry Clearance: 30" (762mm) uncrated, with legs removed [All Models] Due to continuous product improvements, specifications are subject to change without notice.



THE MONTAGUE COMPANY

1830 Stearman Avenue, Hayward, CA 94545 800 345-1830 • Fax: 510 785-3342

www.montaguecompany.com



