

# **LEGEND**<sup>™</sup> Heavy-Duty Electric Counter-Top Induction Ranges

Item No.	
Project	
Quantity	



MODEL GUIDE					
Model No.	Configuration	Power			
MI-3.5 CT	Single, countertop	3.5 kW			
MI2-7.0 CT	Double, countertop	7.0 kW			

#### **BASE CONSTRUCTION:**

- Satin finish stainless steel body
- Sleek, low-profile 5-3/4" (146mm) high design
- Durable .182" (4mm) thick, easy-clean Ceran top plate
- Internal air-cooling fan(s)
- 1" (25mm) rubber, height-adjustable feet
- 6' (1829mm) power cord and plug provided

#### **AGENCY APPROVALS**

- NSF Listed
- UL Listed to UL197 for USA and Canada

#### **SHORT/BID SPECIFICATION**

Counter-top induction cooktop shall be a Montague **Legend** Heavy Duty **Model** [Specify one]:

- ☐ MI-3.5 CT, with single heat zone, 3.5 kW power input and single Power-ON/heat control and heat setting LCD display
- MI2-7.0 CT, with two heat zones, each with 3.5 kW power input and individual Power-ON/heat controls and heat setting LCD displays
- ...a 16" (406mm) wide unit with a stainless steel body, sloped front control panel with advanced control system; durable .182" (4mm) thick Ceran top plate, 1" (25mm) high height-adjustable rubber feet and 6' (1829mm) power cord standard; plus all the features listed and accessories checked

## **PERFORMANCE FEATURES:**

- 3.5 kW induction power [per heating zone]
- Electric power conversion efficiency of over 90%
- Maximizes peak power for faster heat-up
- Superior low-end temperature control for delicate heating

## **TOUCH PAD CONTROL:**

- Detects size, shape and material of cook pan
- Automatically shuts off for unsuitable, empty or overheated pans
- Separate push buttons- ON/OFF and heat-set control
- Digital 0-100 [% power] LCD readout



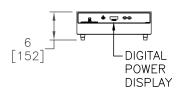


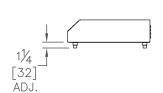
HCIR-1 [Rev. 1/12]

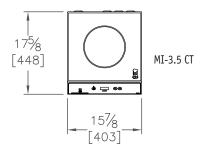
# EGEND Heavy Duty Electric **Counter-Top Induction Ranges**

Item No	
Project _	
Ouantity	

Dimensions in brackets are millimeters



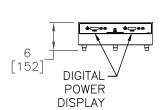


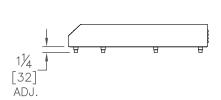


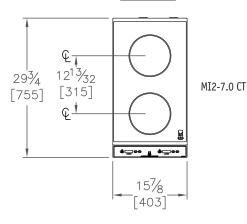
#### **FRONT VIEW**

#### **RIGHT SIDE VIEW**

#### **TOP VIEW**







**FRONT VIEW** 

#### **RIGHT SIDE VIEW**

TOP VIEW

#### **INDUCTION COOKTOP ACCESSORIES: General:**

\_ ea. 8-1/2" (216mm) diameter fry pan\* Other sizes available [Consult Factory]

\*Minimum pan diameter - 4-1/2" (114mm), Maximum pan diameter - 12" (305mm)

#### **INSTALLATION REQUIREMENTS & SHIPPING INFORMATION**

- 1. Induction cooktop should be installed on a level table or counter.
- 2. An adequate Ventilation System is required. Refer to NFPA 96, Standard for Ventilation Control and Fire Protection of Commercial Cooking Operations.
- 3. Unit designed for operating in ambient air temperatures between 40-110°F (5-40°C).
- 4. Do not expose unit to jet spray or high pressure steam.
- 5. Load Capacity: Maximum weight of pan and contents is 55 lbs (25 kg).
- **6.** Unit requires use of ferrous metal pans. [See Accessories Guide]

Minimum Clearances				
From Back Wall	4" (102mm)			
B 11 1 1 1 1				

#### Provide unobstructed access to control button(s).

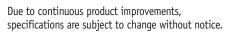
#### Electric Requirements — All Models — Per Cooktop

Model	Heat Zone	Voltage	Phase	Hz	kW Input	AMPS	NEMA Plug*
MI-3.5 CT	1	240/208	1	50/60	3.5/3.0	14.5	6-20P
MI2-7.0 CT	2	240/208	1	50/60	7.0/6.0	29	6-30P

<sup>\*</sup>NEMA 6-50P provided for Canada.

# **Shipping Information:**

Model	Weight	Shipping Class	Cube (Crated) ft³/m³
MI-3.5 CT	28 lbs (12.7 kg)	85	2/.05
MI2-7.0 CT	48 lbs (21.8 kg)	85	4/.1





# THE MONTAGUE COMPANY

1830 Stearman Avenue, Hayward, CA 94545 800 345-1830 • Fax: 510 785-3342 www.montaguecompany.com

