800-955-5253 715-386-2323 866-961-5253 Parts 800-388-5253 Service 715-386-4291 FAX www.norlake.com



ADVANTEDGETM SWING GLASS DOOR REFRIGERATOR MERCHANDISERS





PROJECT:

ITEM NUMBER:

MODEL NUMBER:

SPECIFICATIONS FOR: NLGRP23-HG, NLGRP27-HG, NLGRP48-HG, NLGRP74-HG

- <u>Finish:</u> 24 gauge painted textured galvanized steel interior and exterior. Black or white exterior finish. Standard white interior finish with stainless steel floor
- Insulation: 1-3/4" thick state-of-the-art, foamed-in-place "zero ODP" polyurethane insulation
- Hardware: Interior LED lighting with switch, interior hanging thermometer, top backlit graphic panel (standard panel is blank without graphics), adjustable legs for leveling, four adjustable heavy-duty epoxy coated shelves per door adjustable in 1/2" increments on pilasters
- Door:
 Auto-close, triple pane, safety glass doors, contemporary style black door frame, heavy-duty universal anti-microbial workflow handles, heavy-duty self-closing torquemaster hinges with field adjustable leveling and closing tension capability.

 Standard door swing configuration:
 - 1-doorhinged right
 - 2-door left door hinged left, right door hinged right
 - 3-door left door hinged left, middle door hinged right, right door hinged right
- Electrical: 115 volt, 60 Hz, 1 phase with cord and plug
- Refrigeration
 Self-contained bottom mount refrigeration system designed for optimum energy efficiency and low noise. Top mounted, low profile interior evaporator housing for increased storage space, energy-free condensate removal. Refrigeration system is accessible for ease of service and regular preventative maintenance. Refrigerant: R-134a. Temperature range: +34° to +41°F.

Electronic temperature control.

Approvals: UL/C-UL Safety, UL Sanitation, NRCan and ENERGY STAR® listed **

STANDARD FEATURES

- 24 gauge painted textured galvanized steel interior and exterior
- 2-1/2" adjustable legs for leveling
- Anti-microbial finish on door handles
- Auto-close, triple pane, safety glass doorsContemporary style black door frame
- Energy-free condensate removal
- Four adjustable heavy-duty epoxy coated shelves per door
- Interior hanging thermometer
- Interior LED lighting with switch
- Refrigerant: R-134a
- Self-contained bottom mount refrigeration system

- Standard and larger capacity single door
 madels
- Top backlit graphic panel (standard panel is blank without graphics)
- Temperature range: +34° to +41°F
- Top mounted, low profile interior evaporator housing for increased storage space
- White interior finish with stainless steel floor
- Warranties: 3 year parts and labor, 5 year compressor
- Approvals: UL/C-UL Safety, UL Sanitation, NRCan and ENERGY STAR®

OPTIONAL FEATURES*

- Additional shelving
- Black or white exterior finish
- Casters
- Field reversible door swing hinging kit (one-door models only)
- Graphic sign panels
- Price tag molding for shelving

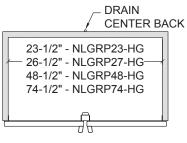


* Most options are available two weeks from receipt of order. Please contact us for specific questions

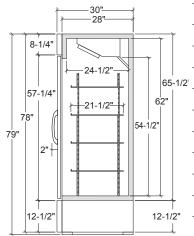
** C-UL is Underwriters Laboratories Safety Certification Mark which indicates that UL has tested the equipment to applicable CSA Standards.

** UL Sanitation is Underwriters Laboratories Sanitation Mark which indicates that UL has tested the equipment to applicable NSF Standards.

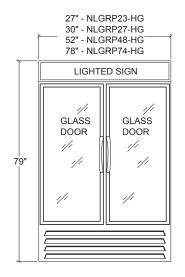




TOP VIEW



SIDE VIEW



FRONT VIEW

Models NLGRP23-HG NLGRP27-HG NLGRP48-HG NLGRP74-HG Crated Weight (lbs.) 330 345 530 715 86 (215) 86 (215) Crated Height (in) (cm) 86 (215) 86 (215) Crated Width (in) (cm) 36 (90) 36 (90) 60 (150) 88 (220) 65-1/2 Crated Depth (in) (cm) 40 (100) 40 (100) 42 (105) 42 (105) Interior Height (in) (cm) 54-1/2 (138) 54-1/2 (138) 54-1/2 (138) 54-1/2 (138) Interior Width (in) (cm) 23-1/2 (60) 26-1/2 (67) 48-1/2 (123) 74-1/2 (189) Interior Depth (in) (cm) 24-1/2 (62) 24-1/2 (62) 24-1/2 (62) 24-1/2 (62) Overall Height (in) (cm) 79 (201) 79 (201) 79 (201) 79 (201) Overall Width (in) (cm) 27 (69) 30 (76) 52 (132) 78 (198) Overall Depth (in) (cm) * 30 (76) 30 (76) 30 (76) 30 (76) 22.1 25.0 Gross Cubage (ft.3) 45.7 70.2

				23-1/2 x 21-1/2
Shelf Size (in)	22-1/2 X 21-1/2	25-1/2 X 21-1/2	23-1/2 x 21-1/2	(outer doors) 25-1/2 x 21-1/2
				(middle door)

4

8

4

				,
Condensing Unit Size	1/5 HP	1/5 HP	1/3 HP	1/2 HP
Refrigerant	R-134a	R-134a	R-134a	R-134a
Electrical Characteristics	115/60/1	115/60/1	115/60/1	115/60/1
Cord and Plug Furnished	Yes	Yes	Yes	Yes
Maximum Fuse Size	15 Amps	15 Amps	15 Amps	15 Amps
Nema Plug Configuration	5-20P	5-20P	5-20P	5-20P
Total Amp Draw	4.5	4.5	6.9	7.7

Specifications subject to change without notice.

Number of Shelves



SPECIFICATIONS

12









^{*} Does not include door handle