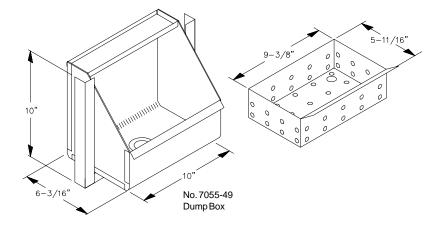
Miscellaneous Accessories

Item No._____ Model No.____ Job____ Area

Wet Waste Dump Box

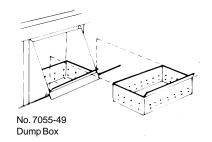
Installs in bottl rail at either end of workboard or in six inch increments from the ends. Front apron cutout required. Specify location. Cannot be installed on insulated storage cabinets, ice chests or ice cream cabinet.

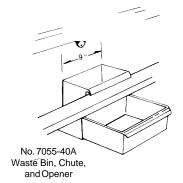
Part No.	Description
7055-49	Wet waste dump box



Waste Receptacles

Part No.	Description
7055-40A*	9 quart stainless steel waste bin
	chute and opener.
7053-43	Chute and opener





Blender Shelves

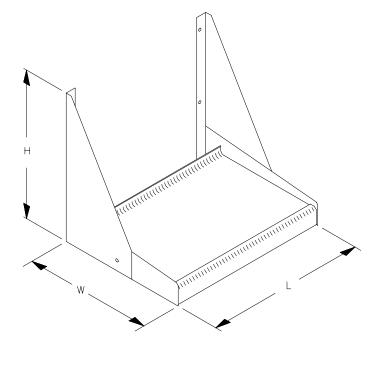
Part No.	Length	Width	Height
7055-118	12"	93/8"	10 ³ / ₄ "
7055-119	18"	93/8"	103/4"
7055-124	24"	93/8"	103/4"
7055-130	30"	93/8"	103/4"

4"O.D.



*add suffix IN for Factory Installation

Towel ring





736B

8300 West Good Hope Road • P.O. Box 245109 • Milwaukee, WI 53224-9519 • Phone: 414-353-7060 Fax: 414-353-7069 • E-Mail: Perlick@Perlick.com • http://www.Perlick.com

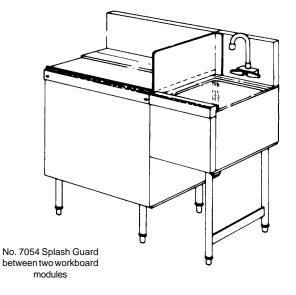
Miscellaneous Accessories

Item No	
Model No	
Job	
Area	

Splashguards

Stainless steel. Factory installed between individual Topshelf modules or added to either end.

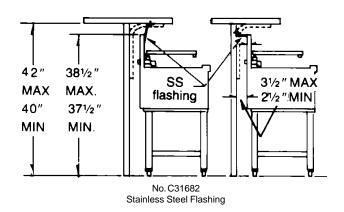
Part No.	For Model No.	Length	Height
7054L	Left endsplash for TS series	18"	8"
7054R	Right endsplash for TS series	18"	8"
7054	Between modules for TS series	18 ⁵ / ₈ "	8"
7054DL	Left endsplash for TSD series	24"	8"
7054DR	Right endsplash for TSD series	24"	8"
7054D	Between modules for TS series	24 ⁵ / ₈ "	8"
7054SL	Left endsplash for TSs series	38"	8"
7054SR	Right endsplash for TSS series	38"	8"



STAINLESS STEEL UNDERBAR FLASHING

Used to seal underbar service area to underside of bar. Also used to bridge the gap between the bar die and backsplash or the underbar and backsplash. Available in ten foot lengths which are easily formed in the field to match the bar die. Predrilled holes to facilitate installation.

Part No.	Description
C31682	First ten feet - 41/2" wide
C31683	Additional ten foot lengths - 41/2" wide



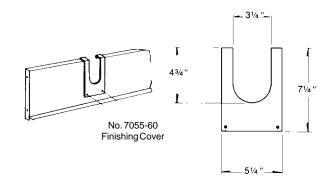
ACCESS CUTOUT FINISHING COVER for Trunk Housing

Part No.	Description
7055-60	Finishing cover

CONNECTOR KITS

One required for each joint.

Part No.	Description
7055-45*	For modules with 8" backsplash
7055-4-45*	For modules with 4" backsplash
7055-53	For end mount in lieu of leg





Miscellaneous Accessories

Item No	
Model No	
Job	
Area	

Access Cutout with Chase for TS Series Drainboards

Stainless steel. Includes chimeny. Factory-installed. Does not alter backsplash

Part No.	For Model No.	Length	Height
7055-69	For 8" backsplash	3"	5"
7055-69-4	For 4" backsplash	3"	5"

Drainboard with No. 7055-69 Cutout

Backsplash Cutout for Soda Lines

Stainless steel. Includes chimeny. Factory-installed. Does not alter backsplash

Part No.	For Model No.	Length	Height
7055-265	Backsplash cutout for soda lines	6"	4"

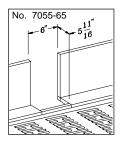
ACCESS CUTOUT FINISHING COVER for Trunk Housing

Part No.	Description
7055-60	Finishing cover

ACCESS CUTOUT without Chase for TSD Series Workboards

Provides a 6" x 5³/₄" opening for beverage and/or electrical lines. Factory installed.

Part No.	Description
7055-65E	Cutout at either end (specify location)
7055-65	Cutout 6" increments from either end (specify location)





ACCESS CUTOUT with Chase for TSD Series Workboards

Provides a 6" x $6^{1/2}$ " opening for beverage and/or electrical lines. Factory installed.

Part No.	Description
7055-67E	Cutout at either end (specify location)
7055-67	Cutout 6" increments from either end (specify location)

