

Serving Lines, Fiberglass Tray & Silverware Stand models SW

model ☐ 14GFG SW-8 ☐ 14GFG SW-12 ☐ 14GFG SW-8PS

Description:

Randell's 14GFG SW Stainless Steel Top Tray & Silverware Stand designed for virtually any tray & silverware application, the 14GFG SW series is enclosed in brilliant one-piece fiberglass body and 14 gauge stainless steel top.

Specifications:

CABINET CONSTRUCTION: One-piece molded fiberglass body for smooth exterior finish. All corners and areas where accessories are mounted are reinforced internally with metal backers.

TOP CONSTRUCTION: Exterior top is standard in reinforced 14 gauge 300 series stainless steel with #4 finish.

Standard Features:

- Concealed locking mechanism with easy to use spring-activated catch
- Adaptor plate top allows flexibility to use a variety of bin applications

Available Fiberglass Colors: Options & Accessories:

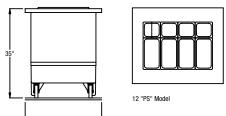
Pitch Black	☐ Canopy
Dark-Bark Brown	Overshelves
Cabernet Wine	☐ Trayslides
British Racing Green	☐ Corian top
Tin Man Gray	☐ Granite top
True Blue	
Light Sky Blue	☐ Graphics
Candy Apple Red	☐ Sneeze Guards
Tiger Lilly Orange	☐ Elementary School Height
Canary Yellow	☐ Electrical Distribution System
White	

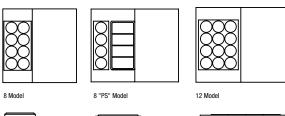
SILVERWARE/BIN CONFIGURATION							
14GFG SW-8	14GFG SW-12	14GFG SW-8PS					
(8) round silverware bins (provided)	(12) round silverware bins (provided)	(4) 1/6 & (4) 1/3 pans (pans provided by others)					

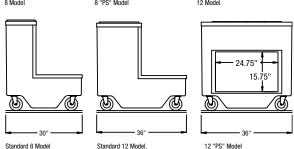


model 14GFG SW-8PS shown with optional kick plate









Model	Length	Depth	Height	Ship Wt.
14GFG SW-8	30"	30"	35"	135
14GFG SW-12	36"	30"	35"	135
14GFG SW-8PS	36"	30"	35"	135