

"The Inventor & World Leader in Food Processors"

J100 Ultra

Commercial Food Processor



• Pulp ejected directly into a bin beneath the worktop:

Pulp ejected into container 7.5-litre large-capacity translucent pulp container



container and ejection chute that sends a continuous flow of pulp directly into a bin beneath the worktop.

- Drip tray and anti-drip spout.
- Attachments easily removed for optimum cleaning.
- Unit base uses 16 1/2" x 9 1/4" of counter space.
- Tall enough for blender bowl to be positioned under juice spout.
- 1 year parts and labor warranty.




Easy-clean, easy grip, twohandled basket requiring no



Drip tray ensuring that the worktop stays clean at all



No-splash juice spout.



Auto Feed system (Ø79 mm) allowing fruit and vegetables

Robot Coupe U.S.A., Inc. P.O. Box 16625 Jackson, MS 39236-6625 1-800-824-1646 • (601) 898-8411 FAX: (601) 898-9134 www.robotcoupeusa.com • e-mail: info@robotcoupeusa.





"The Inventor & World Leader in Food Processors"

J100 Ultra

Commercial Food Processor

Specifications

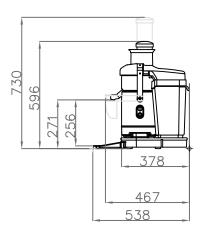
STANDARD MODEL: includes stainless steel motor base unit with ABS plastic lid, anti-drip spout, 2.5 mm basket, 7.5 Qt waste container, ejection chute for continous flow and drip tray.

ELECTRICAL REQUIREMENTS: 120V, 60Hz, single phase. Contact your local electrician for local code requirements.

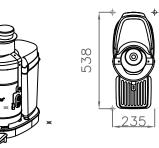
SWITCHING: Control panel with push-type on and off buttons.

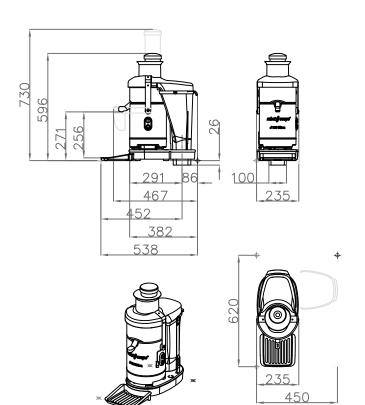
MOTOR: 1.3 HP, 3450 RPM.

STANDARDS: ETL electrical & sanitation, cETL (Canada)



Dimensions in mm





Robot Coupe U.S.A., Inc. P.O. Box 16625 Jackson, MS 39236-6625 1-800-824-1646 (601) 898-8411 FAX: (601) 898-9134 www.robotcoupeusa.com e-mail: info@robotcoupeusa.com

Distributed by:

 Robot Coupe reserves the right to change specifications. Call the factory for latest specifications and recommendations.

 © 2003 Robot Coupe U.S.A., Inc.
 Lltho in U.S.A.
 WKK 06/03