

ULTIMATE RESTAURANT RANGE 24" SERIES

Standard Features

- Commercial gas range, 24" wide with a 37" high cooking top
- 4"Stainless steel front rail, stainless steel front and sides
- Front located manual gas shut-off to entire range
- One year No Quibble, 24/7 parts and labor warranty
- Factory installed Regulator
- Cast iron grate top will hold a 14" stock pot
- Standing pilot for open top burners
- Battery spark ignition for oven bases

Optional 33K Non-clog Burners (Burner Option 1)

- (4) patented, one piece, lifetime clog free, cast iron burners
- 33.000 BTU NAT

Optional Wavy Grates (Burner Option 2)

- Cast bowl design for better efficiency
- Allows full use of entire range top
- Available only with 27K BTU Non-clog burners

Optional Cast Iron Star/Saute' Burners (Burner Option 3)

- (4) 33,000 BTU NAT star burners
- Port arrangement allows for even distribution of flame

Optional Split Burner Configuration (Burner Option 4)

- (2) Star/Saute' burners in front and (2) standard 33K burners in rear

Configure your own custom spec sheet and model number at

www.BuildMyRange.com.

Refer to AutoQuotes for list pricing.







CONSTRUCTION SPECIFICATIONS

Exterior Finish: Stainless steel front, sides and shelf standard.

RangeTop: 27" deep cooking surface. Center-to-center measurements between burners not less than 12", side-to-side or front-to-back. A removable one piece drip tray is provided under burners to catch grease drippings.

Flue Riser: 22.5" flue riser standard with heavy duty shelf. Optional 10" and 5" flue riser available without shelf.

Oven Door: Spring assisted, counterweight door.

Oven Interior: Double sided, full porcelain enamel oven cavity for superior cleanability and corrosion protection. Coved corners for easy cleaning and enhanced airflow eliminating hot/cold spots.

Legs: 6" stainless steel adjustable legs standard (casters optional)

Pressure Regulator: Factory installed.

Available Base Combinations

E or C

Space Saver Oven Models (E)

45,000 BTU NAT oven with standing pilot and thermostat range of 175°F to 550°F (79°C to 288°C). Porcelain enamel interior measuring 14" high x 19-1/2" wide x 26.5" deep. One rack with two position side rails.

Stainless Steel Cabinet (C)

Stainless steel cabinet base. Availabe with optional, no-charge doors that open from the center.

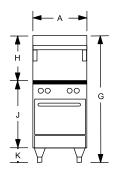


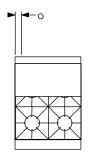


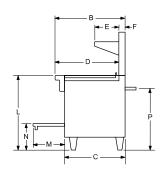




Dimensions -in (mm)







	Models	Exterior									Соок Тор	Door Opening	OVEN BOTTOM	3/4" Gas Conn.		ELEC	ELECTRIC	
		Width A	Dертн В	С	D	E	F	G	н	J	К	L	М	N	0	Р	Q	R
	424_E	24.25" (616)	34.00" (864)	29.75" (756)	31.00" (787)	10.00" (254)	2.75" (70)	59.50" (1511)	22.50" (572)	31.00" (787)	6.00" (152)	37.00" (940)	15.50" (394)	13.00" (330)	3.25" (83)	30.25" (768)	-	-

Models		Oven Interior	₹		CRATE SIZE	Сивіс	CRATED		
	Width	D EPTH	HEIGHT	WIDTH	D EPTH	HEIGHT	VOLUME	WEIGHT	
424_E	19.5" (495)	26.50" (673)	14.00" (356)	58.00" (1473)	48.00" (1219)	44.00" (1118)	70.9 cu. ft 2.01 cu.m.	475 lbs. 216 kg.	

Configure your own custom spec sheet and model number at www.BuildMyRange.com.
Refer to AutoQuotes for list pricing.

ELECTRICAL: None

UTILITY INFORMATION

BTUs EACH BURNER	STD Non-Clog	STAR/SAUTE	Wavy Non-clog	(E) Space Saver Oven per cavity		
NAT	33K	33K	27K	45K		
LP	24K	24K	24K	40K		

GAS:

- One 3/4" female connection.
- Required minimum inlet pressure
 - Natural gas 7" W.C.
 - Propane gas 11" W.C.

MISCELLANEOUS

- If using Flex-Hose, the I.D. should not be smaller than 3/4" and must comply with ANSI Z 21.69
- If casters are used with flex hose, a restraining device should be used to eliminate undue strain on the flex hose
- For installation on combustible floors (with 6" high legs and casters) and adjacent to combustible walls, allow 10" clearance.
- Clearance to noncombustible construction is 10" for charbroilers and 0" for all other tops and bases.
- Recommended Install under vented hood
- Check local codes for fire, installation and sanitary regulations.
- If the unit is connected directly to the outside flue, an A.G.A approved down draft diverter must be installed at the flue outlet of the oven.
- Two speed motors are not available on Restaurant Range Convection Ovens.

NOTICE: Southbend has a policy of continuous product research and improvement. We reserve the right to change specifications and product design without notice. Such revisions do not entitle the buyer to corresponding changes, improvements, additions or replacements for previously purchased equipment.

OPTIONS AND ACCESSORIES

- ☐ 5" flue riser
- □ 10" Flue Riser
- □ 3/4" quick disconnect with flexible hose complies with ANSI Z 21.69 (specify 3ft, 4ft, 5ft)
- □ Casters-all swivel-front with locks
- ☐ Extra Oven Racks
- ☐ Cabinet base doors (No Charge)

- □ Various salamander & cheesemelter mounts available. (Please refer to the price list)
- ☐ Cabinet base doors (No Charge)
- ☐ Hot top option not available on 24" models
- ☐ Flame Failure for open top burners available (Contact factory for available model numbers)
- ☐ Battery spark ignition for open tops



INTENDED FOR COMMERCIAL USE ONLY.
NOT FOR HOUSEHOLD USE.

1100 Old Honeycutt Road, Fuquay-Varina, NC 27526 (919) 762-1000 www.southbendnc.com