

## **Product Specifications**

HEM NO:	
PROJECT:	
DATE:	

## Refrigerated Self-Service Single Deck Case



Lengths include 1-1/8 " end panels

□ GLDSS4R 51"L x 47"D x 34-1/2"H

□ GLDSS6R 75-3/8"L x 47"D x 34-1/2"H

□ GLDSS8R 99-3/4"L x 47"D x 34-1/2"H

# **STANDARD FEATURES**

- Breeze™ w/EnergyWise s/c refrigeration
- Compressor air intake from rear and out front panel at toe kick. Front panel cannot be blocked.
- Corrosion resistant stainless steel tub & fan shroud
- Integrated average product temperature of 40°F or less
- One year parts & labor; 5 year compressor warranty
- Stainless steel rear exterior

Features	Standard	Options					
UPPER REAR LEDGE	□ Black Sanalite®	<ul> <li>□ Solid surface (specify color)</li> <li>□ Stainless steel</li> <li>□ White Sanalite®</li> </ul>					
EXTERIOR COLOR	□ Laminated (non-premium) Confirm pattern/grain direction	<ul> <li>Laminated (premium) Confirm pattern/grain direction</li> <li>Stainless steel</li> </ul>					
INTERIOR COLOR	□ Black	<ul><li>□ Stainless steel</li><li>□ White</li></ul>					
BASE	□ Casters w/ levelers (n/a w/ remote ref.)	□ 6"H legs					
END PANEL LEFT	□ Full end panel w/mirror interior	<ul> <li>Cutaway w/acrylic end panel</li> <li>No end panel (for same case to case connections)</li> </ul>					
END PANEL RIGHT	□ Full end panel w/mirror interior	<ul> <li>Cutaway w/acrylic end panel</li> <li>No end panel (for same case to case connections)</li> </ul>					
LOWER FRONT PANEL	□ Painted - Black	□ Stainless steel					
ELECTRICAL CONNECT	□ 6' straight blade power cord (self cont.)	<ul><li>□ 6' locking power cord (self cont.)</li><li>□ Electrical leads (remote)</li></ul>					
REFRIGERATION	□ Breeze™ w/EnergyWise s/c refrigeration	<ul> <li>NOTE: Remote only available w/rail base w/shims. N/A w/ levelers, casters or legs.</li> <li>Note: Remote doesn't incl Conds unit. Floor drain reqd.</li> <li>Remote w/thermostat, solenoid &amp; TXV</li> </ul>					
MISCELLANEOUS		<ul> <li>□ Refrigerated rear storage (remote only) w/ sneeze guard</li> <li>□ Second year parts &amp; labor warranty (excludes compressor)</li> </ul>					
ACCESSORIES		<ul><li>□ 2"H Full depth display riser(s)</li><li>□ Clean Sweep® coil cleaner (n/a w/remote)</li></ul>					





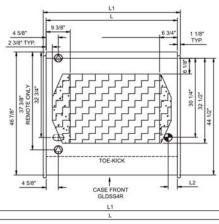
### **Product Specifications**

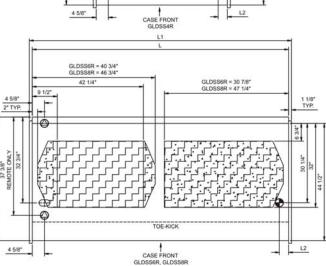
Type I - Designed to operate in ambient conditions of 75°F with 55% relative humidity unless noted otherwise in system information below.

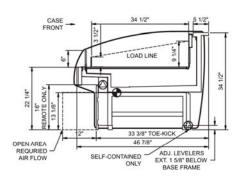
Zone Intended Product To Be Displayed Integrated Prod Temp ° F All Packaged refrigerated products 40

SIDE VIEW

### **PLAN VIEW**







#### NOTE: ALL DIMENSIONS APPROXIMATE

© ELECTRICAL JUNCTION BOX (SUPPLIED WITH 6" LEADS OR POWER CORD). FRANCESS AREA.

ONLY (SUPPLIED WITH 4" OR 112" PVC TUBE).

SELF-CONTAINED CASE SERVICE ACCESS AREA

REFRIGERATION LINE CONNECTION.

DRY CASE SERVICE ACCESS AREA.

	Model Technical Specifications															
Model	L"	L1"	L2"	System Circuit Volts			Phs	Freq	Amps ***	Watts	Wires	NEMA Plug	SST	втин	Ship Wt	Frt Cls
GLDSS4R	48.75	51.00	3.50	Remote(Type I)	Circuit #1	110-120	1	60	0.66	58	2+G	Leads Multiple	20.0	2,700	700	110
				Self-Contained	Circuit #1	110-120	1	60	12.00	1,188	2+G	5-20P or L5-20P	N/A	N/A		
GLDSS6R	73.13	75.38	3.50	Remote(Type I)	Circuit #1	110-120	1	60	1.14	93	2+G	Leads Multiple	20.0	4,050	850	110
				Self-Contained	Circuit #1	110-120	1	60	15.50	1,436	2+G	5-20P or L5-20P	N/A	N/A		
GLDSS8R	97.50	99.75	3.50	Remote(Type I)	Circuit #1	110-120	1	60	1.32	115	2+G	Leads Multiple	20.0	5,450	1,000	110
				Self-Contained	Circuit #1	110-120	1	60	15.60	1,458	2+G	5-20P or L5-20P	N/A	N/A		

\*\*\* Does not include electric defrost on freezer models.

All Models Accordance with AHRI Std 1200

ETL Listed to UL 471

ETL Listed to CAN/CSA 22.2 No. 120

ETL Sanitation to NSF 7





#### Important Notes:

- 1) ELECTRICAL NOTE: If GFCI is required, a GFCI breaker MUST be used in lieu of a GFCI receptacle
- 2) Units are supplied with levelers. They must be adjusted during installation to ensure units is level and plumb. Dimensions reflect levelers extended 1 1/4".

