

FLAV'R PIC™ 500

Project
Item
Quantity
CSI 11400
Approval
Date

cubed or crushed



Standard Features

- 32 carbonated or non-carbonated beverage selections give your customer a variety of beverage options.
- Choice of 4 to 16 flavor enhancements lets your customer customize their drink.
- Industry's only built-in ice crusher provides two types of ice from a single ice maker/ice dispenser combination. Cube and Crushed. One ice/beverage dispenser reduces your equipment expense, installation costs, and maintenance.
- · Two ice dispense points.

- 500 lbs. of ice storage.
- Attractive lighted merchandiser graphic creates a beverage focal point.
- Patented Rocking Chute[™] ice dispense technology reduces ice spillage.
- · Convenient optional top mounted Manitowoc ice maker
- Available Americans with Disability Act (ADA) compliant keypads.





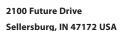








ISO 9001:2000 **Quality System** Certified



Tel: 812.246.7000 Fax: 812.246.7024 www.manitowocbeverage.com/us

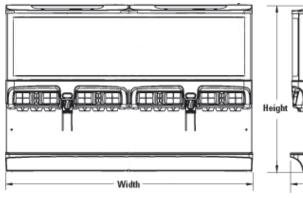


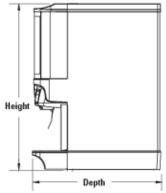


Specifications

Standard Features	Selectable icepic® feature, internal carbonation, lighted merchandiser, Flav'rpic graphics, key switch, and drain kit.	
Approx. Shipping Weights	756 lbs. / 343 kgs.	
Approx. Countertop Weight (w/o ice)	686 lbs. / 311 kgs.	
Ice Storage Capacity	(2) 250 lbs. / (2) 113 kgs. bins	
Electrical Requirements	Dispenser: 120V/60Hz/3.0FLA	
Drain	Single 0.75 (1.91 cm) PVC (N.P.T.) drain fitting extends from drain pan. Dispenser can be drained from the bottom or back of unit.	
Number of Valves	32 flavor capable (all syrups chilled) with 8 dispense points, Up to 16 flavor shots/enhancements, with 4 dispense points.	
Ice Machine Compatibility	Manual fill or top-mount with compatible ice machines. Contact factory for adapter kit requirements for top-mounted ice machine applications.	
Manifold	Carb/Non-carb flexibility across all dispense points.	
Options	Dispenser also available with cube only dispense options. Side splash panels, installation and backroom packages/kits. Dispenser available with ADA-compliant keypads.	

Dimensions





	FRP-500	
Width	60.00"	
	152.40 cm	
Depth	31.13"	
	79.07 cm	
Height*	40.88"	
	103.80 cm	
*11-1-1-4		

*Height dimension without full lid and with included leg kit. >Add .5" (1.27 cm) for full lid.

>Subtract 4" (10.2 cm) if not using the leg kit.

This unit has been tested at conditions of 90°F (32.2°C / 65% Relative Humidity with no noticeable condensation. Conditions in excess of those listed may result in condensation on the outside of the dispenser.

2100 Future Drive Sellersburg, IN 47172 USA Tel: 812.246.7000 Fax: 812.246.7024 www.manitowocbeverage.com/us

