

Foodse	rvica	$-\alpha$	nmant
ı oouse		Luui	וויסוווע

Job_____ Item#____

Ranges



Features:

- Stainless steel exterior
- Hatchable to pass through 26" opening
- Includes 6" NSF-listed legs
- Front-serviceable
- 36" Cooking Height


Additional features of models with convection oven:

- Includes three oven racks
- Vented, air-cooled motor

Additional features of models with deck oven:


- Includes one oven rack
- Aluminized steel oven liner

Note: "C" in model denotes Convection Oven base. "D" denotes Deck Oven base.



TRE36C1/D1

• Three 12" x 24" hotplates




TRE36C2/D2

- Two 12" x 24" hotplates
- Two round hotplates




TRE36C3/D3

• One 36" x 24" x 1/2" griddle plate



TRE36C4/D4

• Six round hotplates



TRE36C5/D5

- One 12" x 24" x 1/2" griddle plate
- Two round hotplates

^{*}All ranges require field assembly

Specifications

Specification						
Type of Range Top						
"C" Convection Ovens	Three 12" x 24" Hotplates	Two 12" x 24" Hotplates & Two Round Hotplates	One 36" x 24" x 1/2" Griddle	Six Round Hotplates	One 24" x 24" Griddle & Two Round Hotplates	
Model Number	TRE36C1	TRE36C2	TRE36C3	TRE36C4	TRE36C5	
Type of oven base	∢	Convection Oven				
Supply (1 or 3 Phase)	∢	208V, 240V or 480V				
Rated heat input	21.6 KW	21.6 KW	21.6 KW	21.6 KW	21.6 KW	
Width Height Depth	36" W 37-1/4" H 38-1/2" D	36" W 37-1/4" H 38-1/2" D	36" W 37-1/4" H 38-1/2" D	36" W 37-1/4" H 38-1/2" D	36" W 37-1/4" H 38-1/2" D	
Ship Weight	525 lbs.	485 lbs.	525 lbs.	430 lbs.	495 lbs.	
"D" Deck Ovens	Three 12" x 24" Hotplates	Two 12" x 24" Hotplates & Two Round Hotplates	One 36" x 24" x 1/2" Griddle	Six Round Hotplates	One 24" x 24" Griddle & Two Round Hotplates	
Model Number	TRE36D1	TRE36D2	TRE36D3	TRE36D4	TRE36D5	
Type of oven base	◄		Deck Oven			
Supply (3 Phase)	∢		208V, 240V or 480V			
Rated heat input	21 KW	21 KW	21 KW	21 KW	21 KW	
Width Height Depth	36" W 37-1/4" H 37" D	36" W 37-1/4" H 37" D	36" W 37-1/4" H 37" D	36" W 37-1/4" H 37" D	36" W 37-1/4" H 37" D	
Ship Weight	525 lbs.	485 lbs.	525 lbs.	430 lbs.	495 lbs.	

Accessories

Model Number	Description	Wt.	Available for Use With
TRE36-C6	Casters, set of four, 2 swivel (with locks)	20 lbs.	All TRE models
TRE36D-RACK	Deck oven rack slide-out	5 lbs.	TRE36D models
TRE36C-RACK	Convection Oven rack	5 lbs.	TRE36C models
TRE36-LK-6	Additional 6" adjustable legs (set of four)	N/A	All TRE models
TRE36-CM	Curb Mount	35 lbs.	All TRE models
TRE36-HS	High Shelf	N/A	All TRE models

INTENDED FOR COMMERCIAL USE ONLY. NOT FOR HOUSEHOLD USE. TM125/1070



Toastmaster, in line with its policy to continually improve its product, reserves the right to change materials or specifications without notice. Such revisions do not entitle the buyer to corresponding changes, improvements, additions, or replacements for previously purchased equipment.

