Model Specified: CSI Section 11400

## Compact Sandwich Prep Tables with Raised Cover/Self-Contained R290



Model UPT4812LR-0300

#### 27", 32, 48", 60" & 72" Wide Models



Stainless Exterior, Anodized Aluminum Interior 27" Wide 6 Pan R290 Model
27" Wide 9 Pan R290 Model
32" Wide 8 Pan R290 Model
32" Wide 12 Pan R290 Model
48" Wide 8 Pan R290 Model
48" Wide 12 Pan R290 Model
48" Wide 18 Pan R290 Model
60" Wide 12 Pan R290 Model
60" Wide 24 Pan R290 Model
72" Wide 12 Pan R290 Model
72" Wide 18 Pan R290 Model
72" Wide 18 Pan R290 Model
72" Wide 18 Pan R290 Model
72" Wide 24 Pan R290 Model
72" Wide 30 Pan R290 Model

Optional Accessory Kits\*

CASTER SET3IN (four 3-1/2" high casters for 27", 32" & 48" models)

CASTER 5SET4 (four 6" high casters for 27", 32" & 48" models)

CASTER 5SET6 (six 6" high casters for 60" & 72" models)

CASTER SET4 (six 3-1/2" high casters for 60" & 72" models)

\*All optional accessory kits are shipped separately for field installation.

Factory Installed Options

CASTER SET2IN (four 2-1/2" high casters for 27" models)

SHELF CPW1 (additional shelf for all 27" models)

SHELF CPW2 (additional shelf for all 32" models)

SHELF48 UPPER (upper shelf for all 48" models)

SHELF48 LOWER (lower shelf for all 48" models)

SHELF60 UPPER (upper shelf for all 60" models)

SHELF60 LOWER (lower shelf for all 60" models)

SHELF72 UPPER (upper shelf for all 72" models) SHELF72 LOWER (lower shelf for all 72" models)

Traulsen shares your commitment to Corporate Sustainability initiatives and knows that it is more than just meeting the current and future regulatory requirements set by the EPA and DOE. We are committed to reducing global warming potential (GWP) and saving energy consumption while maintaining the performance and quality you have come to expect from Traulsen products.

Traulsen is proud to offer the North American market a broad selection of self-contained reach in and compact undercounter refrigeration with R290, a natural recurring refrigerant with a GWP of (3), the lowest currently available in our industry.

### **Standard Product Features**

- High Quality Stainless Steel Exterior Top, Sides & Door(s)
- · Durable, Corrosion Resistant Anodized Aluminum Interior
- Provides NSF Standard 7 Performance, Even When Using
   6" Deep Pans A Traulsen Exclusive
- · Front Breathing Self-Contained Refrigeration System
- Standard Work Height 36-1/4" (see "optional accessory kits for lower height casters to meet ADA requirements or provide lower work heights)
- · Environmentally Friendly R290 Refrigerant
- Top Cut-Outs Accommodate Sixth Size Pans (divider bars and 4" deep plastic sixth size pans provided)
- Reinforced Pan Ledge (holds pans securely level)
- Removable Stainless Steel Insulated Pan Cover & Pivoting Front Lid
- · Reversible, Full Length White Nylon Cutting Board
- Self-Closing Stainless Steel Doors With Convenient Stay Open Feature @ 105 Degrees
- Metal Door Handles
- · Anodized Aluminum Interior Door Liners
- · Interior Mounted Thermometer
- Two (2) Powder Coated Steel Shelves Per Door, Mounted On Adjustable Pilasters
- · Automatic Non-Electric Condensate Evaporator
- Magnetic Snap-In EZ-Clean Door Gasket(s)
- 8' Cord & Plug Attached

**Fuel Emissions** 

• Set of Four (4) 4" Casters (6 for 60" & 72" models)

All Metal Construction And Long Equipment Life

Real World Energy Efficiency Helps Reduce Fossil

- Three Year Parts And Labor Warranty
- Five Year Compressor Warranty

Reduces Pressure On Landfills





Stainless Steel Finished Back

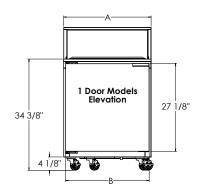
Other Door Hingings

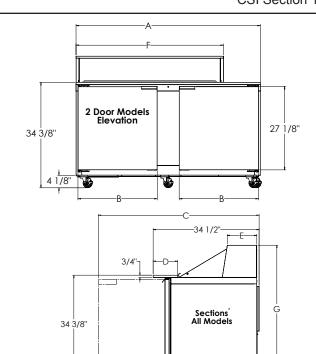
## SNAP compliant R290 (GWP 3) Refrigerant EPA Rule 20

This unit is listed to UL 471, CSA 120 and NSF 7 by an approved NRTL. Consult the factory or unit data plate for approval information.

Approval:	
l ''	

# raulsen





4 1/8"

⑪


	Cabinet Dimensional Data												
			Α	В	С	D	E	F	G				
									Height-Overall				
	_	# of 1/6 Size		Width -	Depth - door	Depth-Cutting	-		(mounted on	Clear Door	# of		# of
Model	cu. ft.	Pans Top	cabinet	door	open 90°	Board	Тор	Cover Lid	4" casters)	Opening	doors	Door Hinging	shelves
UPT2706R0-0300		_										Hinged Right (R0)	_
UPT2706L0-0300	7.7	6	27"	24 5/8"	25 7/8"	12"	9 3/8"	27"	42 3/4"	22 3/4"	1	Hinged Left (L0)	2
UPT2709R0-0300												Hinged Right (R0)	
UPT2709L0-0300	7.7	9	27"	24 5/8"	25 7/8"	8"	9 5/8"	27"	44"	22 3/4"	1	Hinged Left (L0)	2
UPT3208R0-0300												Hinged Right (R0)	
UPT3208L0-0300	9.3	8	32"	29 5/8"	30 13/16"	12"	9 3/8"	32"	42 3/4"	27 3/4"	1	Hinged Left (L0)	2
UPT3212R0-0300												Hinged Right (R0)	
UPT3212L0-0300	9.3	12	32"	29 5/8"	30 13/16"	8"	9 5/8"	32"	44"	27 3/4"	1	Hinged Left (L0)	2
UPT4808LR-0300												Hinged Left/Right (LR)	
UPT4808LL-0300	440		40"	24 4 (01)	24 4 (01)	42"	0.2/01	26.4 (21)	42.2/4"	40"	_	Hinged Left/Left (LL)	
UPT4808RR-0300	14.0	8	48"	21 1/8"	21 1/8"	12"	9 3/8"	36 1/2"	42 3/4"	18"	2	Hinged Right/Right (RR)	4
UPT4812LR-0300												Hinged Left/Right (LR)	
UPT4812LL-0300												Hinged Left/Left (LL)	
UPT4812RR-0300	14.0	12	48"	21 1/8"	21 1/8"	12"	9 3/8"	48"	42 3/4"	18"	2	Hinged Right/Right (RR)	4
UPT4818LR-0300												Hinged Left/Right (LR)	
UPT4818LL-0300												Hinged Left/Left (LL)	
UPT4818RR-0300	110	10	48"	24.4/01	24.4/0!!	8"	0.5/0!!	48"	4.4"	18"	_	. , , ,	
	14.0	18	48	21 1/8"	21 1/8"	8	9 5/8"	48	44"	18	2	Hinged Right/Right (RR)	4
UPT6012LR-0300												Hinged Left/Right (LR)	
UPT6012LL-0300												Hinged Left/Left (LL)	
UPT6012RR-0300	18.2	12	60"	24 5/8"	25 7/8"	12"	9 3/8"	48"	42 3/4"	22 3/4"	2	Hinged Right/Right (RR)	4
UPT6024LR-0300												Hinged Left/Right (LR)	
UPT6024LL-0300												Hinged Left/Left (LL)	
UPT6024RR-0300	18.2	24	60"	24 5/8"	25 7/8"	8"	9 5/8"	60"	44"	22 3/4"	2	Hinged Right/Right (RR)	4
UPT7212LR-0300					,		·			,		Hinged Left/Right (LR)	
UPT7212LL-0300												Hinged Left/Left (LL)	
UPT7212RR-0300	24.5	12	72"	29 5/8"	25 7/8"	12"	9 3/8"	48"	42 3/4"	27 3/4"	2	Hinged Right/Right (RR)	4
UPT7218LR-0300				, .	,-		,-		.= -, .				
UPT7218LR-0300 UPT7218LL-0300												Hinged Left/Right (LR)	
	24.5	10	72"	20 5 (01)	20.42/46"	0"	0.5/0!!	40"	4.4"	27.2/4!!	١,	Hinged Left/Left (LL)	
UPT7218RR-0300	24.5	18	72"	29 5/8"	30 13/16"	8"	9 5/8"	48"	44"	27 3/4"	2	Hinged Right/Right (RR)	4
UPT7224LR-0300												Hinged Left/Right (LR)	
UPT7224LL-0300							0 = (0)				_	Hinged Left/Left (LL)	١.
UPT7224RR-0300	24.5	24	72"	29 5/8"	30 13/16"	8"	9 5/8"	60"	44"	27 3/4"	2	Hinged Right/Right (RR)	4
UPT7230LR-0300												Hinged Left/Right (LR)	
UPT7230LL-0300												Hinged Left/Left (LL)	
UPT7230RR-0300	24.5	30	72"	29 5/8"	30 13/16"	8"	9 5/8"	72"	44"	27 3/4"	2	Hinged Right/Right (RR)	4

**NOTE:** R290 model configurations are different than standard models.



Project Quantity Item #

Model Specified: CSI Section 11400



Project Quantity Item#

Model Specified: CSI Section 11400

#### **Specifications**

#### Construction, Hardware and Insulation

Cabinet exterior front, sides, pan cover, lid and doors are constructed of stainless steel. Cabinet interior and door liners are constructed of anodized aluminum. The exterior cabinet back and bottom are constructed of galvanized steel.

Doors self close at less than 90 degrees and also includes a stay open feature at 105 degrees. Gasket profile and Santoprene® material simplify cleaning and increase overall gasket life.

Both the cabinet and doors are insulated with an average of 2" thick high density, non-CFC, foamed in place polyurethane.

A 3/4" thick, full-length, reversible white nylon cutting board is supplied standard.

#### Pans & Cover

Each model is supplied standard with its full compliment of 4" deep plastic 1/6 size pans and stainless steel pan dividers. The pan cover and lid are constructed of stainless steel, and is easily removable for cleaning.

#### Refrigeration System-R290

A balanced, rear mounted, front breathing, self-contained refrigeration system using R290 refrigerant is provided. It features a capillary tube metering device, air-cooled hermetic compressor, a forced air evaporator coil and a non-electric condensate evaporator. An 8' cord and plug is provided. Standard operating temperature of the refrigerated base is 34 to 38°F.

#### Interior

Standard interior arrangements include two (2) powder coated wire shelves per door, mounted on pilasters. These are adjustable in 1/2" increments, allowing for a minimum of 1-1/2" spacing between shelves.

#### Warranties

Both a three year parts and labor warranty and a five year compressor warranty (self-contained models only) are provided standard.

Eletrical	& Refrige	ration Data		Shipping Data				
115/60/	1 R290 N	EMA 5-15P		(42"D x 56"H)				
	Full Load	BTU/HR - HP	Width - Volume - Weight - It					
Model	Amps		crated	crated cu. ft.	_			
UPT2706R0-0300								
UPT2706L0-0300	7.2	1525 (1/4)	45"	45	376 net/425 gross			
UPT2709R0-0300								
UPT2709L0-0300	7.2	1525 (1/4)	45"	45	376 net/425 gross			
UPT3208R0-0300								
UPT3208L0-0300	7.2	1525 (1/4)	45"	45	255 net/300 gross			
UPT3212R0-0300								
UPT3212L0-0300	7.2	1525 (1/4)	45"	45	255 net/300 gross			
UPT4808LR-0300								
UPT4808LL-0300								
UPT4808RR-0300	7.2	1525 (1/4)	69"	69	355 net/400 gross			
UPT4812LR-0300								
UPT4812LL-0300								
UPT4812RR-0300	7.2	1525 (1/4)	69"	69	355 net/400 gross			
UPT4818LR-0300								
UPT4818LL-0300								
UPT4818RR-0300	7.2	1525 (1/4)	69"	69	355 net/400 gross			
UPT6012LR-0300								
UPT6012LL-0300								
UPT6012RR-0300	7.2	1525 (1/4)	69"	69	457 net/500 gross			
UPT6024LR-0300								
UPT6024LL-0300								
UPT6024RR-0300	7.2	1525 (1/4)	69"	69	457 net/500 gross			
UPT7212LR-0300								
UPT7212LL-0300								
UPT7212RR-0300	7.2	1525 (1/4)	84"	84	548 net/575 gross			
UPT7218LR-0300								
UPT7218LL-0300								
UPT7218RR-0300	7.2	1525 (1/4)	84"	84	548 net/575 gross			
UPT7224LR-0300								
UPT7224LL-0300								
UPT7224RR-0300	7.2	1525 (1/4)	84"	84	548 net/575 gross			
UPT7230LR-0300								
UPT7230LL-0300								
UPT7230RR-0300	7.2	1525 (1/4)	84"	84	548 net/575 gross			

#### NOTES:

- · Overall depth figure includes standard cutting board.
- · Height shown when mounted on 4" casters.
- · Based on a 90 degree F ambient and 20 degree F evaporator.
- · When ordering please specify: Voltage, Hinging, Optional Accessories and any additional warranties.
- This unit may be manufactured in other electrical characteristics and may have additional regulatory agency approvals. Consult factory for other electrical characteristics and agency approvals based on specific electrical and country requirements. (For exact electrical information and approval marks, always refer to the data label of the unit.)
- · Continued product development may necessitate specification changes without notice.