

PROJECT NAME	LOCATION		AIA#
ITEM #	QTY	Model #	SIS#

SPEC SERIES®

PASS-THRU GLASS HALF FRONT/SOLID REAR SWING DOORS REFRIGERATOR WITH VERTICAL LED LIGHTING

models

STR1RPTVLD-2HG-1S

STA1RPTVLD-2HG-1S

STG1RPTVLD-2HG-1S



STR1RPTVLD-2HG-1S		
Exterior	Stainless steel door, front & sides.	
Interior	Stainless steel side walls, back, floor, door liner, & ceiling.	
Shelving	(3) Heavy duty, chrome plated, wire shelves per section.	

STA1RPTVLD-2HG-1S		
Exterior	Stainless steel door, front & sides.	
Interior	Aluminum side walls & back. Stainless steel floor & ceiling.	
Shelving	(3) Heavy duty, chrome plated, wire shelves per section.	

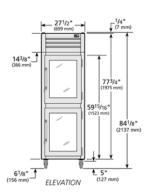
STG1RPTVLD-2HG-1S			
Exterior	Stainless steel door & front, with matching aluminum sides.		
Interior	Aluminum side walls & back. Stainless steel floor & ceiling.		
Shelving	(3) Heavy duty, PVC coated, wire shelves per section.		

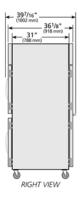
SPECIFICATIONS Dimensions in. Length 271/2 699 Depth 36% 918 Height 773/4 1975 U.S. International Electrical Horsepower 1/3 N/A 4.8 N/A Amps 115/60/1 Voltage NEMA 5-15P Cord Length 2.74 M.

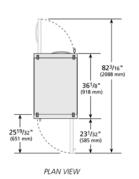


* Height does not include 6\%" (156 mm) for castors or 6" (153 mm) for optional legs. Height does not include \(\frac{1}{4}\)" (7mm) for system mechanical components.
† Depth does not include \(1\)\(\frac{1}{2}\) for front \(&\) back door handles.

plan view







 $Specifications \ subject \ to \ change \ without \ notice.$ Chart dimensions are rounded up to the nearest '%'' (millimeters rounded up to the next whole number).



APPROVALS

AVAILABLE AT



PROJECT NAME	LOCATION		AIA#
ITEM #	QTY	MODEL #	SIS#

SPEC SERIES®

PASS-THRU GLASS HALF FRONT/SOLID REAR SWING DOORS REFRIGERATOR WITH VERTICAL LED LIGHTING

models

STR1RPTVLD-2HG-1S

STA1RPTVLD-2HG-1S

STG1RPTVLD-2HG-1S



standard features

REFRIGERATION SYSTEM

- Factory engineered, selfcontained, capillary tube system using environmentally friendly (CFC free) 134A refrigerant.
- High capacity, factory balanced refrigeration system that maintains cabinet temperatures of 33°F to 38°F (.5°C to 3.3°C) for the best in food preservation.
- State of the art, electronically commutated evaporator and condenser fan motors. ECM motors operate at higher peak efficiencies and move a more consistent volume of air which produces less heat, reduces energy consumption and provides greater motor reliability.
- Top mounted refrigeration system with evaporator positioned out of food zone.
- Electronic control.

CABINET CONSTRUCTION

- Insulation entire cabinet structure and solid door are foamed-in-place using Ecomate.
 A high density, polyurethane insulation that has zero ozone depletion potential (ODP) and zero global warming potential (GWP).
- 5" (127 mm) diameter plate castors
 locks provided on front set.

DOORS

- Glass doors "Low-E", double pane thermal insulated glass. Solid door
 - Stainless steel

- Lifetime guaranteed bolt style door lock standard.
- Lifetime guaranteed heavy duty all metal working door handles.
- Positive seal self-closing doors with 120° stay open feature.
 Lifetime guaranteed external cam lift door hinges, four (4) per door section.
- Magnetic door gaskets of one piece construction, removable without tools for ease of cleaning.

STANDARD SHELVING

- STR Series Shelving (3) heavyduty, chrome-plated wire shelves per section. Shelves are 22 ½6″L x 25 ½6″D (580 mm x 643 mm). Four (4) chrome plated shelf clips included per shelf.
- STA Series Shelving (3) heavyduty, chrome-plated wire shelves per section. Shelves are 22 ½6″L x 25 ½6″D (580 mm x 643 mm). Four (4) chrome plated shelf clips included per shelf.
- STG Series Shelving (3) heavy-duty, PVC-coated, wire shelves per section. Shelves are 22 ½6 L x 25 ½6 D (580 mm x 643 mm). Four (4) chrome plated shelf clips included per shelf.

LIGHTING

 Vertical LED interior lighting mounted on interior of cabinet on front control side only. Lighting runs entire length of door opening. Safety shielded.

MODEL FEATURES

- Exterior digital temperature display, available with either °F or °C.
- Evaporator epoxy coated to eliminate the potential of corrosion
- Curb mounting ready.
- NSF-7 compliant for open food product.

ELECTRICAL

 Unit completely pre-wired at factory and ready for final connection to a 115/60/1 phase, 15 amp dedicated outlet. Cord and plug set included.

OPTIONAL FEATURES/ ACCESSORIES

(upcharge & lead times may apply)

- 6" (153 mm) standard legs.
- 6" (153 mm) seismic/flanged legs.
- 6" (153 mm) stainless steel legs.
- Grey wine shelves. (STR, STA, STG)
- Additional shelves.

WARRANTY*

Three year warranty on all parts and labor and an additional 2 year warranty on compressor. (U.S.A. only)

*RESIDENTIAL APPLICATIONS: TRUE assumes no liability for parts or labor coverage for component failure or other damages resulting from installation in non-commercial or residential applications. METRIC DIMENSIONS ROUNDED UP TO THE NEAREST WHOLE MILLIMETER

SPECIFICATIONS SUBJECT TO CHANGE WITHOUT NOTICE

