

ijens,

TRUE FOOD SERVICE EQUIPMENT, INC. • 2001 East Terra Lane • O'Fallon, Missouri 63366-4434 ph. 636.240.2400 • toll free 800.325.6152 • fax 636.272.2408 • parts fax 636.272.9471 • www.truemfg.com

Project Name		LOCATION			AIA #	
Ітем #	em # QTY MODEL #			Model #		SIS #
CDE		B			ST	R2RPTVLD-4HG-2S
<u> </u>	C SERIES 55 HALF FRONT/SOLID REAR S		WITH VERTICAL	LED LIGHTING	Exterior	Stainless steel door, front & sides.
models	STR2RPTVLD-4HG-2S	STA2RPTVLD-4HG-2S	STG2RPTVLI	D-4HG-2S	Interior	Stainless steel side walls, back, floor, door liner, & ceiling.
					Shelving	(3) Heavy duty, chrome plated, wire shelves per section.

ST	A2RPTVLD-4HG-2S
Exterior	Stainless steel door, front & sides.
Interior	Aluminum side walls & back. Stainless steel floor & ceiling.
Shelving	(3) Heavy duty, chrome plated, wire shelves per section.

ST	G2RPTVLD-4HG-2S
Exterior	Stainless steel door & front, with matching aluminum sides.
Interior	Aluminum side walls & back. Stainless steel floor & ceiling.
Shelving	(3) Heavy duty, PVC coated, wire shelves per section.

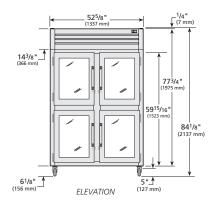
SP	ECIFICATI	IONS
Dimensions	in.	mm.
Length	525⁄8	1337
Depth	361/8	918
Height	77¾	1975
Electrical	U.S.	International
Horsepower	1⁄2	N/A
Amps	9.1	N/A
Voltage	115/60/1	
NEMA	5-15P	
Cord Length	9 ft.	2.74 M.
115/60/1 NEMA-5		

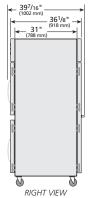
* Height does not include 6%" (156 mm) for castors or 6" (153 mm) for optional legs. Height does not include ¼" (7mm) for system mechanical components. † Depth does not include 1½ for front & back door handles.

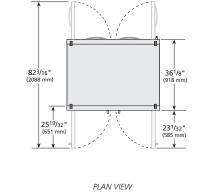
Specifications subject to change without notice.
Chart dimensions are rounded up to the nearest ¹ / ₈ " (millimeters rounded up to the next whole number).

	.s Available at		
8/14 Printed in U.S.A.		Printed in U.S.A.	8/14









plan view



TRUE FOOD SERVICE EQUIPMENT, INC. • 2001 East Terra Lane • O'Fallon, Missouri 63366-4434
ph. 636.240.2400 • toll free 800.325.6152 • fax 636.272.2408 • parts fax 636.272.9471 • www.truemfg.com

MODEL #

PROJECT NAME

Ітем

SPEC SERIES®

PASS-THRU GLASS HALF FRONT/SOLID REAR SWING DOORS REFRIGERATOR WITH VERTICAL LED LIGHTING

models

STR2RPTVLD-4HG-2S

STA2RPTVLD-4HG-2S STG2RPTVLD-4HG-2S

standard features

REFRIGERATION SYSTEM

- Factory engineered, selfcontained, capillary tube system using environmentally friendly (CFC free) 134A refrigerant.
- High capacity, factory balanced refrigeration system that maintains cabinet temperatures of 33°F to 38°F (.5°C to 3.3°C) for the best in food preservation.
- State of the art, electronically commutated evaporator and condenser fan motors. ECM motors operate at higher peak efficiencies and move a more consistent volume of air which produces less heat, reduces energy consumption and provides greater motor reliability.
- Top mounted refrigeration system with evaporator positioned out of food zone.
- Electronic control.

CABINET CONSTRUCTION

- Insulation entire cabinet structure and solid door are foamed-in-place using Ecomate. A high density, polyurethane insulation that has zero ozone depletion potential (ODP) and zero global warming potential (GWP).
- 5" (127 mm) diameter plate castors
 locks provided on front set.

DOORS

 Glass doors - "Low-E", double pane thermal insulated glass. Solid doors - Stainless steel • Lifetime guaranteed bolt style door lock standard.

LOCATION

QTY

- Lifetime guaranteed heavy duty all metal working door handles.
- Positive seal self-closing doors with 120° stay open feature. Lifetime guaranteed external cam lift door hinges, four (4) per door section.
- Magnetic door gaskets of one piece construction, removable without tools for ease of cleaning.

STANDARD SHELVING

- STR Series Shelving (3) heavyduty, chrome-plated wire shelves per section. Shelves are 22¹³/₁₆"L x 25 ⁵/₁₆"D (580 mm x 643 mm).
 Four (4) chrome plated shelf clips included per shelf.
- STA Series Shelving (3) heavyduty, chrome-plated wire shelves per section. Shelves are 22¹³/₁₆"L x 25 ⁵/₁₆"D (580 mm x 643 mm).
 Four (4) chrome plated shelf clips included per shelf.
- STG Series Shelving (3) heavyduty, PVC-coated, wire shelves per section. Shelves are 22¹³/₁₆"L x 25 ⁵/₁₆"D (580 mm x 643 mm). Four (4) chrome plated shelf clips included per shelf.

LIGHTING

• Vertical LED interior lighting mounted on interior of cabinet on front control side only. Lighting runs entire length of door opening. Safety shielded.

MODEL FEATURES

- Exterior digital temperature display, available with either °F or °C.
- Evaporator epoxy coated to eliminate the potential of corrosion
- Curb mounting ready.
- NSF-7 compliant for open food product.

ELECTRICAL

 Unit completely pre-wired at factory and ready for final connection to a 115/60/1 phase, 15 amp dedicated outlet. Cord and plug set included.

OPTIONAL FEATURES/ ACCESSORIES

(upcharge & lead times may apply)

- 6" (153 mm) standard legs.
- 6" (153 mm) seismic/flanged legs.
- 6" (153 mm) stainless steel legs.
- Grey wine shelves. (STR, STA, STG)
- Additional shelves.

WARRANTY* Three year warranty on all parts and labor and an additional 2 year warranty on compressor. (U.S.A. only)

RESIDENTIAL APPLICATIONS: TRUE assumes no liability for parts or labor coverage for component failure or other damages resulting from installation in non-commercial or residential applications. METRIC DIMENSIONS ROUNDED UP TO THE NEAREST WHOLE MILLIMETER SPECIFICATIONS SUBJECT TO CHANGE WITHOUT NOTICE



AIA # SIS #