

PROJECT NAME	LOCATION		AIA#
ITEM #	QTY	Model #	SIS#

# **SPEC SERIES®**

PASS-THRU GLASS HALF FRONT/SOLID REAR SWING DOORS REFRIGERATOR WITH VERTICAL LED LIGHTING

models

STR2RPTVLD-4HG-2S

STA2RPTVLD-4HG-2S

STG2RPTVLD-4HG-2S



STR2RPTVLD-4HG-2S				
Exterior	Stainless steel door, front & sides.			
Interior	Stainless steel side walls, back, floor, door liner, & ceiling.			
Shelving	(3) Heavy duty, chrome plated, wire shelves per section.			

STA2RPTVLD-4HG-2S			
Exterior	Stainless steel door, front & sides.		
Interior	Aluminum side walls & back. Stainless steel floor & ceiling.		
Shelving	(3) Heavy duty, chrome plated, wire shelves per section.		

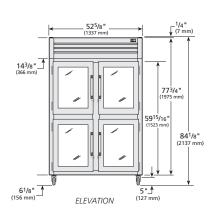
STG2RPTVLD-4HG-2S			
Exterior	Stainless steel door & front, with matching aluminum sides.		
Interior	Aluminum side walls & back. Stainless steel floor & ceiling.		
Shelving	(3) Heavy duty, PVC coated, wire shelves per section.		


#### **SPECIFICATIONS Dimensions** in. Length 52% 1337 Depth 361/8 918 Height 773/4 1975 U.S. Electrical International Horsepower 1/2 N/A N/A Amps 9.1 Voltage 115/60/1 NEMA 5-15P Cord Length 2.74 M.

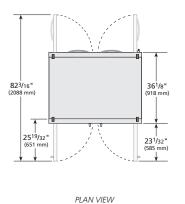


\* Height does not include 6%" (156 mm) for castors or 6" (153 mm) for optional legs. Height does not include ¼" (7mm) for system mechanical components.
† Depth does not include 1½ for front & back door handles.

### plan view







 $Specifications \ subject \ to \ change \ without \ notice.$  Chart dimensions are rounded up to the nearest  $\frac{1}{6}$ " (millimeters rounded up to the next whole number).



**APPROVALS** 

**AVAILABLE AT** 



PROJECT NAME	LOCATION		AIA#
ITEM #	QTY	MODEL #	SIS#

## **SPEC SERIES®**

PASS-THRU GLASS HALF FRONT/SOLID REAR SWING DOORS REFRIGERATOR WITH VERTICAL LED LIGHTING

models

STR2RPTVLD-4HG-2S

STA2RPTVLD-4HG-2S

STG2RPTVLD-4HG-2S



## standard features

#### **REFRIGERATION SYSTEM**

- Factory engineered, selfcontained, capillary tube system using environmentally friendly (CFC free) 134A refrigerant.
- High capacity, factory balanced refrigeration system that maintains cabinet temperatures of 33°F to 38°F (.5°C to 3.3°C) for the best in food preservation.
- State of the art, electronically commutated evaporator and condenser fan motors. ECM motors operate at higher peak efficiencies and move a more consistent volume of air which produces less heat, reduces energy consumption and provides greater motor reliability.
- Top mounted refrigeration system with evaporator positioned out of food zone.
- · Electronic control.

### **CABINET CONSTRUCTION**

- Insulation entire cabinet structure and solid door are foamed-in-place using Ecomate. A high density, polyurethane insulation that has zero ozone depletion potential (ODP) and zero global warming potential (GWP).
- 5" (127 mm) diameter plate castors
   locks provided on front set.

#### **DOORS**

 Glass doors - "Low-E", double pane thermal insulated glass. Solid doors - Stainless steel

- Lifetime guaranteed bolt style door lock standard.
- Lifetime guaranteed heavy duty all metal working door handles.
- Positive seal self-closing doors with 120° stay open feature.
   Lifetime guaranteed external cam lift door hinges, four (4) per door section.
- Magnetic door gaskets of one piece construction, removable without tools for ease of cleaning.

#### STANDARD SHELVING

- STR Series Shelving (3) heavy-duty, chrome-plated wire shelves per section. Shelves are 22 <sup>13</sup>/<sub>16</sub> "L x 25 <sup>5</sup>/<sub>16</sub>"D (580 mm x 643 mm). Four (4) chrome plated shelf clips included per shelf.
- STA Series Shelving (3) heavyduty, chrome-plated wire shelves per section. Shelves are 22 13/6"L x 25 5/6"D (580 mm x 643 mm). Four (4) chrome plated shelf clips included per shelf.
- STG Series Shelving (3) heavyduty, PVC-coated, wire shelves per section. Shelves are 22 ½6″L x 25 ½6″D (580 mm x 643 mm). Four (4) chrome plated shelf clips included per shelf.

#### LIGHTING

 Vertical LED interior lighting mounted on interior of cabinet on front control side only. Lighting runs entire length of door opening. Safety shielded.

#### **MODEL FEATURES**

- Exterior digital temperature display, available with either °F or °C
- Evaporator epoxy coated to eliminate the potential of corrosion
- Curb mounting ready.
- NSF-7 compliant for open food product.

#### **ELECTRICAL**

 Unit completely pre-wired at factory and ready for final connection to a 115/60/1 phase, 15 amp dedicated outlet. Cord and plug set included.

### OPTIONAL FEATURES/ ACCESSORIES

(upcharge & lead times may apply)

- 6" (153 mm) standard legs.
- 6" (153 mm) seismic/flanged legs.
- 6" (153 mm) stainless steel legs.
- Grey wine shelves. (STR, STA, STG)
- Additional shelves.

