

PROJECT NAME	LOCATION		AIA#
ITEM #	QTY	Model #	SIS#

SPEC SERIES®

ROLL-THRU SOLID SWING DOOR HEATED CABINET

models

STR1HRT89-1S-1S

STA1HRT89-1S-1S

STG1HRT89-1S-1S



STR1HRT89-1S-1S		
Exterior	Stainless steel door, front & sides.	
Interior	Stainless steel side walls, back, floor, door liner, & ceiling.	

STA1HRT89-1S-1S		
Exterior	Stainless steel door, front & sides.	
Interior	Aluminum side walls & back. Stainless steel floor & ceiling.	

STG1HRT89-1S-1S		
Exterior	Stainless steel door, with matching aluminum sides.	
Interior	Aluminum side walls & back. Stainless steel floor & ceiling.	

SPECIFICATIONS

35

371/2

89

U.S.

2000 115/208-230/60

14-20P

9 ft.

† Depth does not include 41/8" (105 mm) for

* Height does not include 1" (26 mm) for system mechanical components. Requires 115/208-240/60 Hz, single phase,

889

953

2261 International

2.74 M.

Dimensions

Length

Depth

Height

Watts

Voltage

NEMA

Cord Length

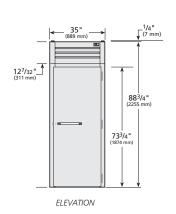
ramp each side.


3 pole, 4 wire circuit.

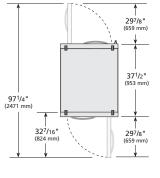
115/208-230/1 NEMA-14-20R

Electrical

plan view







PLAN VIEW

Specifications subject to change without notice. Chart dimensions are roundedup to the nearest 1/8" (millimeters rounded up to the next whole number).

c(VL) us (NSF.) Printed in U.S.A.

APPROVALS

AVAII ABI F	- Δ7



PROJECT NAME	LOCATION		AIA#
ITEM #	QTY	MODEL #	SIS#

SPEC SERIES®

ROLL-THRU SOLID SWING DOOR HEATED CABINET

models

STR1HRT89-1S-1S

STA1HRT89-1S-1S

STG1HRT89-1S-1S



standard features

HEATER SYSTEM

- Cabinet designed to provide holding temperatures of 140°F to 180°F (60°C to 82.2°C). Heating system controlled by exterior on/off switch and electronic temperature control.
- Two (2) stainless steel (for corrosion resistance), finned tube heating elements (1000 watts each) for uniform generation of electric heat. Cabinet comes with a total of 2000 watts.
- Equipped with low-velocity fans to assure even temperature distribution throughout the cabinet. Fans are controlled by exterior on/off switch.
- Manually controlled vent located on top of the cabinet for positive humidity control.

CABINET CONSTRUCTION

- Stainless steel breaker caps.
- Insulation entire cabinet structure and solid door are foamed-in-place using Ecomate. A high density, polyurethane insulation that has zero ozone depletion potential (ODP) and zero global warming potential (GWP).
- One (1) heavy gauge stainless steel ramp.

 Designed to accept roll-in racks (inboard castors) with maximum dimensions of 27"L x 29"D x 72"H (686 mm x 737 mm x 1829 mm) (supplied by others).

DOORS

- Lifetime guaranteed bolt style door locks standard.
- Lifetime guaranteed heavy duty all metal working door handles.
- Positive seal self-closing doors with 120° stay open feature.
 Lifetime guaranteed external cam lift door hinges, Three (3) per door section.
- Magnetic door gasket of one piece construction, removable without tools for ease of cleaning.

LIGHTING

 Incandescent interior lighting; lights activated by exterior on/off switch, safety shielded.

MODEL FEATURES

- Exterior, color coded, temperature display; accurate direct reading of internal cabinet temperature.
- Designed to hold warm baked or cooked food. Cabinet is not designed to heat ambient or cold product.
- Interior bumpers protect cabinet walls from abuse caused by rollin carts.

- 12" x 20" (305 mm x 508 mm) pan for water included, if additional humidity is required.
- NSF-4 compliant for open food product.

ELECTRICAL

- True requires that a sole use circuit be dedicated for the unit.
- Unit completely pre-wired at factory and ready for final connection to a 115/208-240/60 Hz. single phase, 20 amp dedicated outlet. Cord and plug set included.

OPTIONAL FEATURES/ ACCESSORIES

(upcharge & lead times may apply)

- Field reversable hinge
- Stainless back. (STR, STA, STG)
- Correctional facilities options.

WARRANTY