

PROJECT NAME	LOCATION		AIA#
ITEM #	QTY	Model #	SIS#

SPEC SERIES®

ROLL-IN SOLID SWING DOOR FREEZER

STA1FRI-1S STG1FRI-1S models STR1FRI-1S



STR1FRI-1S		
Exterior	Stainless steel door, front & sides.	
Interior	Stainless steel side walls, back, floor, door liner, & ceiling.	

STA1FRI-1S		
Exterior	Stainless steel door, front & sides.	
Interior	Aluminum side walls & back. Stainless steel floor & ceiling.	

STG1FRI-1S		
Exterior	Stainless steel door, with matching aluminum sides.	
Interior	Aluminum side walls & back. Stainless steel floor & ceiling.	

SPECIFICATIONS

35

343/4

833/4

U.S.

12.0

5-15P

† Depth does not include 4¼" (108 mm)

* Height does not include ¼" (7 mm) for system mechanical components.

115/60/1

mm.

889

883

2128

International

N/A

N/A

2.74 M.

Dimensions

Length

Depth

Height

Amps

Voltage

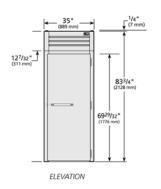
NEMA

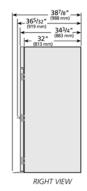
Cord Length

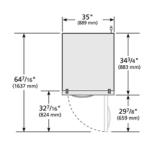
115/60/1 NEMA-5-15R

Electrical Horsepower

plan view







PLAN VIEW

Specifications subject to change without notice.

Chart dimensions are roundedup to the nearest 1/8" (millimeters rounded up to the next whole number).



APPROVALS

AVAILABLE AT



models

PROJECT NAME	Location		AIA#
ITEM #	Q TY	Model #	SIS#

SPEC SERIES®

ROLL-IN SOLID SWING DOOR FREEZER

OLE II V SOLID SVVII VG DOON I NEEZE

STR1FRI-1S STA1FRI-1S

STG1FRI-1S



standard features

REFRIGERATION SYSTEM

- Factory engineered, selfcontained, capillary tube system using environmentally friendly (CFC free) 404A refrigerant.
- Extra large evaporator coil balanced with higher horsepower compressor and large condenser maintains -10°F (-23.3°C) cabinet temperature. Ideal for both frozen foods and ice cream.
- Sealed, cast iron, self-lubricating evaporator fan motors and larger fan blades give True roll-in's a more efficient low velocity, high volume airflow design. This unique design ensures faster temperature recovery and shorter run times in the busiest of foodservice environments.
- Top mounted refrigeration system with evaporator positioned out of food zone to maximize capacity.
- Automatic defrost system time-initiated, temperatureterminated. Saves energy consumption and provides shortest possible defrost cycle.
- Automatic evaporator fan motor delay during defrost cycle.

CABINET CONSTRUCTION

- Insulation entire cabinet structure and solid door are foamed-in-place using Ecomate. A high density, polyurethane insulation that has zero ozone depletion potential (ODP) and zero global warming potential (GWP).
- One (1) heavy gauge stainless steel ramp.
- Designed to accept roll-in racks (inboard castors) with maximum dimensions of 27"L x 29"D x 66"H (686 mm x 737 mm x 1677 mm) (supplied by others).

DOOR

- Lifetime guaranteed bolt style door lock standard.
- · Door lock standard.
- Lifetime guaranteed heavy duty all metal working door handle.
- Positive seal self-closing door with 120° stay open feature. Lifetime guaranteed external cam lift door hinges, Three (3) per door section.
- Magnetic door gasket of one piece construction, removable without tools for ease of cleaning.

LIGHTING

 Incandescent interior lighting, safety shielded.

MODEL FEATURES

- Exterior digital temperature display, available with either °F or °C.
- Evaporator epoxy coated to eliminate the potential of corrosion
- Interior bumpers protect cabinet walls from abuse caused by rollin carts.
- NSF-7 compliant for open food product.

ELECTRICAL

 Unit completely pre-wired at factory and ready for final connection to a 115/60/1 phase, 15 amp dedicated outlet. Cord and plug set included.

OPTIONAL FEATURES/ ACCESSORIES

(upcharge & lead times may apply)

- Stainless back. (STR, STA, STG)
- Field reversable hinge

WARRANTY

