

PROJECT NAME	LOCATION		AIA#
Ітем #	QTY	Model #	SIS#

SPEC SERIES®

ROLL-IN GLASS SWING DOOR REFRIGERATOR

models STR1RRI-1G

STA1RRI-1G

STG1RRI-1G



STR1RRI-1G		
Exterior	Stainless steel door, front & sides.	
Interior	Stainless steel side walls, floor, door liner, & ceiling.	

STA1RRI-1G		
Exterior	Stainless steel door, front & sides.	
Interior	Aluminum side walls & back. Stainless steel floor & ceiling.	

STG1RRI-1G			
Exterior	Stainless steel door, with matching aluminum sides.		
Interior	Aluminum side walls & back. Stainless steel floor & ceiling.		

SPECIFICATIONS

35

343/4

833/4

U.S.

1/3 8.9

115/60/1

5-15P

9 ft.

† Depth does not include 4¼" (108 mm)

* Height does not include 1" (26 mm) for system mechanical components.

mm.

889

883

2128

International

N/A

N/A

2.74 M.

Dimensions

Length

Depth

Height

Amps

Voltage

NEMA

Electrical

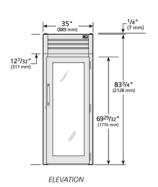
Horsepower

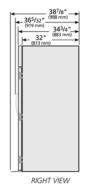
Cord Length

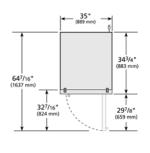
115/60/1

NEMA-5-15R

plan view







PLAN VIEW

Specifications subject to change without notice.

Chart dimensions are roundedup to the nearest 1/8" (millimeters rounded up to the next whole number).



APPROVALS

AVAILABLE AT



PROJECT NAME	LOCATION		AIA#
ITEM #	QTY	MODEL #	SIS#

SPEC SERIES®

ROLL-IN GLASS SWING DOOR REFRIGERATOR

models

STR1RRI-1G

STA1RRI-1G

STG1RRI-1G



standard features

REFRIGERATION SYSTEM

- Factory engineered, selfcontained, capillary tube system using environmentally friendly (CFC free) 134A refrigerant.
- Extra large evaporator coil balanced with higher horsepower compressor and large condenser maintains cabinet temperatures of 33°F to 38°F (.5°C to 3.3°C) for the best in food preservation.
- Sealed, cast iron, selflubricating evaporator fan motor(s) and larger fan blades give True roll-in's a more efficient low velocity, high volume airflow design. This unique design ensures faster temperature recovery and shorter run times in the busiest of foodservice environments.
- Top mounted refrigeration system with evaporator positioned out of food zone to maximize capacity.

CABINET CONSTRUCTION

- Insulation entire cabinet structure and solid door are foamed-in-place using Ecomate. A high density, polyurethane insulation that has zero ozone depletion potential (ODP) and zero global warming potential (GWP).
- Designed to accept roll-in racks (inboard castors) with maximum dimensions of 27"L x 29"D x 66"H (686 mm x 737 mm x 1677 mm)(supplied by others).

DOOR

- "Low-E", double pane thermal insulated glass.
- Lifetime guaranteed bolt style door lock standard.
- Door lock standard.
- Lifetime guaranteed heavy duty all metal working door handle.
- Positive seal self-closing door with 120° stay open feature. Lifetime guaranteed external cam lift door hinges, Three (3) per door section.
- Magnetic door gasket of one piece construction, removable without tools for ease of cleaning.

LIGHTING

• Incandescent interior lighting, safety shielded.

MODEL FEATURES

- Exterior digital temperature display, available with either °F or °C.
- Evaporator epoxy coated to eliminate the potential of corrosion
- Interior bumpers protect cabinet walls from abuse caused by roll-in carts.
- NSF-7 compliant for open food product.

ELECTRICAL

 Unit completely pre-wired at factory and ready for final connection to a 115/60/1 phase, 15 amp dedicated outlet. Cord and plug set included.

OPTIONAL FEATURES/ ACCESSORIES

(upcharge & lead times may apply)

• Stainless back. (STR, STA, STG)

WARRANTY