

PROJECT NAME	LOCATION		AIA#
ITEM #	QTY	Model #	SIS#

# **SPEC SERIES®**

REACH-IN GLASS HALF SWING DOOR REFRIGERATORS WITH VERTICAL LED LIGHTING

models STR1RVLD-2HG STA1RVLD-2HG STG1RVLD-2HG



	STR1RVLD-2HG			
Exterior	Stainless steel door, front & sides.			
Interior	Stainless steel side walls, back, floor, door liner, & ceiling.			
Shelving	(3) Heavy duty, chrome plated, wire shelves per section.			

STA1RVLD-2HG				
Exterior	Stainless steel door, front & sides.			
Interior	Aluminum side walls & back. Stainless steel floor & ceiling.			
Shelving	(3) Heavy duty, chrome plated, wire shelves per section.			

STG1RVLD-2HG				
Exterior	Stainless steel door & front, with matching aluminum sides.			
Interior	Aluminum side walls & back. Stainless steel floor & ceiling.			
Shelving	(3) Heavy duty, PVC coated, wire shelves per section.			

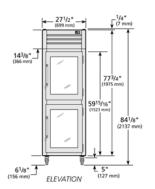
#### **SPECIFICATIONS** Dimensions in. Length 271/2 699 Depth 333/4 858 Height 773/4 1975 U.S. International Electrical Horsepower 1/3 N/A 4.8 N/A Amps Voltage 115/60/1 NEMA 5-15P Cord Length 2.74 M.




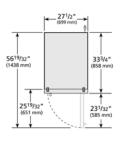
115/60/1 NEMA-5-15R

\* Height does not include 61/8" (156 mm) for castors or 6" (153 mm) for optional legs. Height does not include 1/4" (7mm) for system mechanical components. † Depth does not include 11/2 for door handle.

# plan view







PLAN VIEW

 $Specifications \ subject \ to \ change \ without \ notice.$  Chart dimensions are rounded up to the nearest  $\frac{1}{6}$ " (millimeters rounded up to the next whole number).





PROJECT NAME	Location		AIA#
ITEM #	QTY	MODEL #	SIS#

# **SPEC SERIES®**

REACH-IN GLASS HALF SWING DOOR REFRIGERATOR WITH VERTICAL LED LIGHTING

models

STR1RVLD-2HG

STA1RVLD-2HG

STG1RVLD-2HG



# standard features

## REFRIGERATION SYSTEM

- Factory engineered, selfcontained, capillary tube system using environmentally friendly (CFC free) 134A refrigerant.
- High capacity, factory balanced refrigeration system that maintains cabinet temperatures of 33°F to 38°F (.5°C to 3.3°C) for the best in food preservation.
- State of the art, electronically commutated evaporator and condenser fan motors. ECM motors operate at higher peak efficiencies and move a more consistent volume of air which produces less heat, reduces energy consumption and provides greater motor reliability.
- Top mounted refrigeration system with evaporator positioned out of food zone.
- Electronic control.

# **CABINET CONSTRUCTION**

- Insulation entire cabinet structure is foamed-in-place using Ecomate. A high density, polyurethane insulation that has zero ozone depletion potential (ODP) and zero global warming potential (GWP).
- 5" (127 mm) diameter plate castors - locks provided on front set.

### **DOORS**

- "Low-E", double pane thermal insulated glass.
- Lifetime guaranteed bolt style door locks standard.
- Lifetime guaranteed heavy duty all metal working door handles.
- Positive seal self-closing doors with 120° stay open feature. Lifetime guaranteed external cam lift door hinges, four (4) per door section.
- Magnetic door gaskets of one piece construction, removable without tools for ease of cleaning.

# STANDARD SHELVING

- STR Series Shelving (3) heavy-duty, chrome-plated wire shelves per section. Shelves are 22 <sup>13</sup>/<sub>16</sub>"L x 25 <sup>5</sup>/<sub>16</sub>"D (580 mm x 643 mm). Four (4) chrome plated shelf clips included per shelf.
- STA Series Shelving (3) heavy-duty, chrome-plated wire shelves per section. Shelves are 22 <sup>13</sup>/<sub>16</sub>"L x 25 <sup>5</sup>/<sub>16</sub>"D (580 mm x 643 mm). Four (4) chrome plated shelf clips included per shelf.
- STG Series Shelving (3) heavyduty, PVC-coated, wire shelves per section. Shelves are 22 <sup>13</sup>/<sub>16</sub> "L x 25 <sup>5</sup>/<sub>16</sub> "D (580 mm x 643 mm). Four (4) chrome plated shelf clips included per shelf.

### LIGHTING

 Vertical LED interior lighting mounted on interior of cabinet. Lighting runs entire length of door opening. Safety shielded.

# **MODEL FEATURES**

- Exterior digital temperature display, available with either °F or °C.
- Evaporator epoxy coated to eliminate the potential of corrosion.
- · Curb mounting ready.
- NSF-7 compliant for open food product.

# **ELECTRICAL**

 Unit completely pre-wired at factory and ready for final connection to a 115/60/1 phase, 15 amp dedicated outlet. Cord and plug set included.

# OPTIONAL FEATURES/ ACCESSORIES

(upcharge & lead times may apply)

- 6" (153 mm) standard legs.
- 6" (153 mm) seismic/flanged legs.
- 6" (153 mm) stainless steel legs.
- Grey wine shelves. (STR, STA, STG)
- · Additional shelves.
- Stainless back. (STR, STA, STG)

## **WARRANTY\***

Three year warranty on all parts and labor and an additional 2 year warranty on compressor. (U.S.A. only)

\*RESIDENTIAL APPLICATIONS: TRUE assumes no liability for parts or labor coverage for component failure or other damages resulting from installation in non-commercial or residential applications. METRIC DIMENSIONS ROUNDED UP TO THE NEAREST WHOLE MILLIMETER

SPECIFICATIONS SUBJECT TO CHANGE WITHOUT NOTICE

