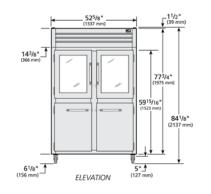



TRUE FOOD SERVICE EQUIPMENT, INC. • 2001 East Terra Lane • O'Fallon, Missouri 63366-4434 ph. 636.240.2400 • toll free 800.325.6152 • fax 636.272.2408 • parts fax 636.272.9471 • www.truemfg.com

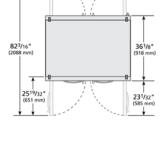
Project Name		Location	LOCATION			AIA #
Ітем #		QTY		MODEL # SIS #		
CDE		B			ST	R2RPT-2HG/2HS-2G
SPEC SERIES® PASS-THRU COMBINATION HALF FRONT/GLASS REAR SWING DOORS REFRIGERATOR			Exterior	Stainless steel door, front & sides.		
models	STR2RPT-2HG/2HS-2G	STA2RPT-2HG/2HS-2G	STG2RPT-2H		Interior	Stainless steel side walls, back, floor, door liner, & ceiling.
					Shelving	(1) Interior kit option included per full section.



plan view







PLAN VIEW

 $Specifications \ subject \ to \ change \ without \ notice.$ Chart dimensions are rounded up to the nearest %" (millimeters rounded up to the next whole number).

		Approvals	AVAILABLE AT
1/13	Printed in U.S.A.		

STA2RPT-2HG/2HS-2G		
Exterior	Stainless steel door, front & sides.	
Interior	Aluminum side walls & back. Stainless steel floor & ceiling.	
Shelving	(3) Heavy duty, chrome plated, wire shelves per section.	

STG2RPT-2HG/2HS-2G			
Exterior	Stainless steel door, with matching aluminum sides.		
Interior	Aluminum side walls & back. Stainless steel floor & ceiling.		
Shelving	(3) Heavy duty, PVC coated, wire shelves per section.		

SPECIFICATIONS			
Dimensions	in.	mm.	
Length	525⁄8	1337	
Depth	361/8	918	
Height	77¾	1975	
Electrical	U.S.	International	
Horsepower	1⁄2	N/A	
Amps	9.1	N/A	
Voltage	115/60/1		
NEMA	5-15P		
Cord Length	9 ft.	2.74 M.	

* Height does not include 6¹/₈" (156 mm)

system mechanical components. † Depth does not include 1½ for front & back door handles.

for castors or 6" (153 mm) for optional legs. Height does not include ¼" (7mm) for





TR	JE FOOD SERVICE	EQUIPMENT, INC	. • 2001 Eas	t Terra Lane •	O'Fallon, N	Nissouri 63366-4434
ph. 636.240.24	400 • toll free 800.3	325.6152 • fax 636	.272.2408 •	parts fax 636.	.272.9471	• www.truemfg.com

MODEL #

Project Name

Ітем

SPEC SERIES®

PASS-THRU COMBINATION HALF FRONT/GLASS REAR SWING DOORS REFRIGERATOR

models

STR2RPT-2HG/2HS-2G

STA2RPT-2HG/2HS-2G STG2RPT-2HG/2HS-2G

standard features

REFRIGERATION SYSTEM

- Factory engineered, self-contained, capillary tube system using environmentally friendly (CFC free) 134A refrigerant.
- High capacity, factory balanced refrigeration system that maintains cabinet temperatures of 33°F to 38°F (.5°C to 3.3°C) for the best in food preservation.
- State of the art, electronically commutated evaporator and condenser fan motors. ECM motors operate at higher peak efficiencies and move a more consistent volume of air which produces less heat, reduces energy consumption and provides greater motor reliability.
- Top mounted refrigeration system with evaporator positioned out of food zone to maximize capacity.
- Electronic control.

CABINET CONSTRUCTION

- Insulation entire cabinet structure and solid door are foamed-in-place using Ecomate. A high density, polyurethane insulation that has zero ozone depletion potential (ODP) and zero global warming potential (GWP).
- 5" (127 mm) diameter plate castors locks provided on front set.

DOORS

 Glass door - "Low-E", double pane thermal insulated glass. Solid door -Stainless steel • Lifetime guaranteed bolt style door lock standard.

LOCATION

QTY

- Lifetime guaranteed heavy duty all metal working door handles.
- Positive seal self-closing doors with 120° stay open feature. Lifetime guaranteed external cam lift door hinges, four (4) per door section.
- Magnetic door gaskets of one piece construction, removable without tools for ease of cleaning.

LIGHTING

 LED interior lighting, safety shielded. (STR/STA models standard, STG optional)

MODEL FEATURES

- Exterior digital temperature display, available with either °F or °C.
- Evaporator epoxy coated to eliminate the potential of corrosion
- Curb mounting ready.
- NSF-7 compliant for open food product.

ELECTRICAL

• Unit completely pre-wired at factory and ready for final connection to a 115/60/1 phase, 15 amp dedicated outlet. Cord and plug set included.

OPTIONAL FEATURES/ ACCESSORIES

(upcharge & lead times may apply)

- 6" (153 mm) standard legs.
- 6" (153 mm) seismic/flanged legs.
- 6" (153 mm) stainless steel legs.
- Additional shelves.

SHELVING KIT OPTIONS

- STR series kits factory installed at no charge. STA & STG series kits field installed, upcharge applies, lead times may apply.
- Kit #1: Nine (9) sets of #1 type tray slides and pilasters (field installed), bottom support of one (1) 18"L x 26"D (458 mm x 661 mm) pan or two (2) 14"L x 18"D (356 mm x 458 mm) pans.
- Kit #2: One (1) set half-section #2 steel rod tray slides and pilasters (field installed), rim support of one (1) 18"L x 26"D (458 mm x 661 mm) pan.
- Kit #3: Six (6) sets of universal type tray slides and pilasters (field installed), bottom support of one (1) 18"L x 26"D (458 mm x 661 mm) pan, two (2) 14"L x 18"D (356 mm x 458 mm) pans or two (2) 12"L x 20"D (305 mm x 508 mm) pans.
- Kit #4: Three (3) chrome shelves 25"L x 27 ³/₄"D (635 mm x 705 mm). Four (4) shelf supports included per shelf (field installed); adjustable on 6" (153 mm) increments. Optional wall mounted shelf support pilasters (field installed) with four (4) shelf clips per shelf available; adjustable on ¹/₂" (13 mm) increments (must order at time of cabinet order).
- Additional kit option components available individually.

WARRANTY

One year warranty on all parts and labor and an additional 4 year warranty on compressor. (U.S.A. only) METRIC DIMENSIONS ROUNDED UP TO THE NEAREST WHOLE MILLIMETER SPECIFICATIONS SUBJECT TO CHANGE WITHOUT NOTICE

/20h	Model
	ST()2RP

 Dedel
 Elevation
 Right
 Plan
 3D
 Back

 ()2RPT-2HG/2HS-2G



AIA #