

|   | Project Name | LOCATION |         | AIA# |
|---|--------------|----------|---------|------|
| ĺ | ITEM #       | QTY      | Model # | SIS# |

# **SPEC SERIES®**

PASS-THRU SOLID FRONT/SOLID REAR SWING DOORS REFRIGERATOR

models

STR2RPT-2S-2S

STA2RPT-2S-2S

STG2RPT-2S-2S



| STR2RPT-2S-2S |   |  |  |  |
|---------------|---|--|--|--|
| Exterior      | Stainless steel door, front & sides.                                  |  |  |  |
| Interior      | Stainless steel side walls, back, floor, door liner, & ceiling.       |  |  |  |
| Shelving      | (1) Interior kit option included per full section, factory installed. |  |  |  |

| STA2RPT-2S-2S |  |  |  |  |
|---------------|--|--|--|--|
| Exterior      | Stainless steel door, front & sides.                         |  |  |  |
| Interior      | Aluminum side walls & back. Stainless steel floor & ceiling. |  |  |  |
| Shelving      | (3) Heavy duty, chrome plated, wire shelves per section.     |  |  |  |

| STG2RPT-2S-2S |  |  |  |  |
|---------------|--|--|--|--|
| Exterior      | Stainless steel door & front, with matching aluminum sides.  |  |  |  |
| Interior      | Aluminum side walls & back. Stainless steel floor & ceiling. |  |  |  |
| Shelving      | (3) Heavy duty, PVC coated, wire shelves per section.        |  |  |  |

#### **SPECIFICATIONS** Dimensions in. mm. Length 52% 1337 Depth 36% 918 Height 773/4 1975 Electrical U.S. International Horsepower N/A 1/2 N/A Amps 9.1 Voltage 115/60/1



NEMA

Cord Length

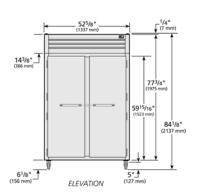
\* Height does not include 6½" (156 mm) for castors or 6" (153 mm) for optional legs. Height does not include ½" (7mm) for system mechanical components. † Depth does not include 1½ for front & back door handles.


5-15P

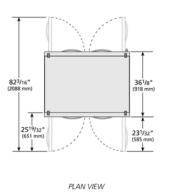
9 ft.

2.74 M.

# plan view







 $Specifications \ subject \ to \ change \ without \ notice.$  Chart dimensions are rounded up to the nearest  $\frac{1}{6}$ " (millimeters rounded up to the next whole number).



**APPROVALS** 

**AVAILABLE AT** 



| PROJECT NAME | LOCATION |         | AIA# |
|--------------|----------|---------|------|
| ITEM #       | QTY      | MODEL # | SIS# |

# **SPEC SERIES®**

PASS-THRU SOLID FRONT/SOLID REAR SWING DOORS REFRIGERATOR

models

STR2RPT-2S-2S

STA2RPT-2S-2S

STG2RPT-2S-2S



# standard features

# **REFRIGERATION SYSTEM**

- Factory engineered, self-contained, capillary tube system using environmentally friendly (CFC free) 134A refrigerant.
- High capacity, factory balanced refrigeration system that maintains cabinet temperatures of 33°F to 38°F (.5°C to 3.3°C) for the best in food preservation.
- State of the art, electronically commutated evaporator and condenser fan motors. ECM motors operate at higher peak efficiencies and move a more consistent volume of air which produces less heat, reduces energy consumption and provides greater motor reliability.
- Top mounted refrigeration system with evaporator positioned out of food zone to maximize capacity.
- Electronic control.

### **CABINET CONSTRUCTION**

- Insulation entire cabinet structure and solid door are foamed-in-place using Ecomate. A high density, polyurethane insulation that has zero ozone depletion potential (ODP) and zero global warming potential (GWP).
- 5" (127 mm) diameter plate castors locks provided on front set.

#### DOORS

 Lifetime guaranteed bolt style door lock standard.

- Lifetime guaranteed heavy duty all metal working door handles.
- Positive seal self-closing doors with 120° stay open feature. Lifetime guaranteed external cam lift door hinges, four (4) per door section.
- Magnetic door gaskets of one piece construction, removable without tools for ease of cleaning.

## LIGHTING

 LED interior lighting, safety shielded. (STR/STA models standard, STG optional)

# **MODEL FEATURES**

- Exterior digital temperature display, available with either °F or °C.
- Evaporator epoxy coated to eliminate the potential of corrosion
- Curb mounting ready.
- NSF-7 compliant for open food product.

## **ELECTRICAL**

 Unit completely pre-wired at factory and ready for final connection to a 115/60/1 phase, 15 amp dedicated outlet. Cord and plug set included.

# OPTIONAL FEATURES/ ACCESSORIES

(upcharge & lead times may apply)

- 6" (153 mm) standard legs.
- 6" (153 mm) seismic/flanged legs.
- 6" (153 mm) stainless steel legs.
- Additional shelves.

### **SHELVING KIT OPTIONS**

- STR series kits factory installed at no charge. STA & STG series kits field installed, upcharge applies, lead times may apply.
- Kit #1: Nine (9) sets of #1 type tray slides and pilasters (field installed), bottom support of one (1) 18"L x 26"D (458 mm x 661 mm) pan or two (2) 14"L x 18"D (356 mm x 458 mm) pans.
- Kit #2: One (1) set half-section #2 steel rod tray slides and pilasters (field installed), rim support of one (1) 18"L x 26"D (458 mm x 661 mm) pan.
- Kit #3: Six (6) sets of universal type tray slides and pilasters (field installed), bottom support of one (1) 18"L x 26"D (458 mm x 661 mm) pan, two (2) 14"L x 18"D (356 mm x 458 mm) pans or two (2) 12"L x 20"D (305 mm x 508 mm) pans.
- Kit #4: Three (3) chrome shelves 25"L x 27 ¾"D (635 mm x 705 mm). Four (4) shelf supports included per shelf (field installed); adjustable on 6" (153 mm) increments. Optional wall mounted shelf support pilasters (field installed) with four (4) shelf clips per shelf available; adjustable on ½" (13 mm) increments (must order at time of cabinet order).
- Additional kit option components available individually.