

4184 E. Conant St. Long Beach, CA 90808 Tel. 310-900-1000 Fax. 310-900-1077 www.turboairinc.com

D	+	
Proj	eci	
	000	

Model # : Item # :

Qty :

Available W/H :

Approval :

Chef Base (Extended Top)

YEAR PARTS & LABOR

WARRANTY

Chef Bases Super Deluxe Series

Model : TCBE-52SDR TCBE-52SDR-E



____ FEATURES & BENEFITS =___

Strong body and durable construction

Built with heavy duty, 304 stainless steel (16 gauges) Chef Base top is manufactured of one-piece reinforced stainless steel to ensure durability.

Drawers

Small drawer holds up to 154 pounds. Large drawer holds up to 242 pounds.

Countertops

TCBE-36 / 48 / 52SDR support up to 788 pounds of equipment. TCBE-72 / 82SDR support up to 1,192 pounds of equipment. TCBE-96SDR supports up to 1,435 pounds of equipment.

- Durable stainless steel drawers
- Top is insulated to eliminate heat transfer to the interior of cabinet

Efficient refrigeration system

Turbo Air's solid door refrigerators are designed with oversized and balanced (CFC Free R-134A) refrigeration systems. These include efficient evaporators and condensers for faster cooling and greater efficiency.

Side mount compressor unit

By positioning the compressor on the side of the unit, refrigerators can now be serviced without being moved. Our innovative, front breathing feature also allows this model to provide high efficiency in narrow spaces.

- High-density polyurethane insulation The entire cabinet structure and solid doors are foamed-in-place using high density, CFC free polyurethane insulation.
- Refrigerator holds 33°F ~ 38°F for the best in food preservation

Model	Drawers	CU./FT.	Countertop Weight Capacity (lbs.)	HP	AMPS	Crated Weight (lbs.)	$L \ge D \ge H^*$ (inches)
TCBE-52SDR TCBE-52SDR-E	2 2	11 11	788 788	1/4 1/4	4 4	307 327	521/2 x 32 x 201/2 581/4 x 32 x 201/2

* Height does not include 5-7/8" for caster height.

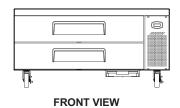
Chef Base (Extended Top)

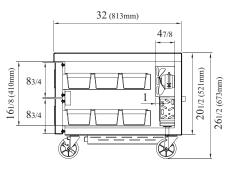
ELECTRICAL DATA	TCBE-52SDR	TCBE-52SDR-E
Voltage	115/60/1	115/60/1
Plug Type	(i) NEMA 5-15P	(i) NEMA 5-15P
Full Load Amperes	4	4
Compressor HP	1/4	1/4
Cord Length ft.	9	9
Refrigerant	R-134A	R-134A
DIMENSIONAL DATA		
Ext. Length Overall in.	521/2 (1334mm)	581/4 (1480mm)
Ext. Depth Overall in.	32 (813mm)	32 (813mm)
Ext. Height Overall in.*	201/2 (521mm)	201/2 (521mm)
# of Drawers	2	2
# of Pans	36	36
Net Capacity cu. ft.	11	11
Net Weight Ibs	241	263
Gross Weight lbs	307	327

Chef Bases Super Deluxe Series

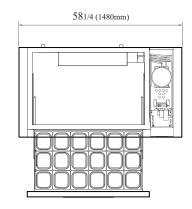
PLAN VIEW

(unit : inch)





SIDE VIEW



EXTENDED TOP PLAN VIEW

- **Turbo Air** : 800-627-0032 **GK** : 800-500-3519
- **Warranty** : 800-381-7770 **AC** : 888-900-1002

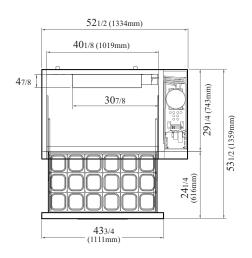
GREEN WORLD Turbo air

Actual shipping weight may differ due to extra packing materials for product protection.

* Height does not include 5-7/8" for caster height.

WARRANTY: 3 Year Parts and Labor Warranty Additional 2 Year Warranty on Compressor

- Self-contained system
- 5" swivel casters
- Legs available for all models (optional)
- Door locks available (optional)



PLAN VIEW



(NSF.)

(D).

Intertek

Cec

5 YEAR WARRANTY 3 YEAR (GERMAN) Turbo air

KNIFE

IIRapiance