

GRIDDLES & CHARBROILERS

WICM SERIES GAS INFRARED CHEESEMELTER



Model WICM36







SPECIFICATIONS

Gas infrared cheesemelter, Wolf Model No.______. Stainless steel front, top, bottom and sides. Welded stainless and aluminized steel chassis. Equipped with heavy-duty pre-mix atmospheric infrared burners. Standing pilot ignition system. Heavy-duty chrome plated grid rack and 3 position rack guide. Removable full width spillage pans. Wall mounting brackets. ¾" rear gas connection and gas pressure regulator. One year limited parts and labor warranty.

CSA Design Certified. NSF Certified.

SPECIFY TYPE OF GAS WHEN ORDERING. SPECIFY ALTITUDE WHEN ABOVE 3,999 FT.

- ☐ **WICM24** 24" cheesemelter broiler
- ☐ WICM36 36" cheesemelter broiler
- ☐ WICM48 48" cheesemelter broiler
- ☐ **WICM60** 60" cheesemelter broiler
- ☐ WICM72 72" cheesemelter broiler

STANDARD FEATURES

- Stainless steel front, top, bottom and sides.
- Welded stainless and aluminized steel chassis.
- Equipped with heavy-duty pre-mix atmospheric infrared burners.
- Standing pilot ignition system.
- Heavy-duty chrome plated grid rack and 3 position rack guide.
- Removable full width spillage pans.
- Wall mounting brackets.
- ¾" rear gas connection and gas pressure regulator.
- One year limited parts and labor warranty.

OPTIONS

- ☐ Pilot safety valve for each burner. Safety will completely shut off gas to pilot and burners if pilot extinguishes.
- ☐ 4" chrome plated legs with adjustable feet.
- ☐ Pass through models.





GRIDDLES & CHARBROILERS

WICM SERIES GAS INFRARED CHEESEMELTER

INSTALLATION REQUIREMENTS:

- A gas pressure regulator supplied with the unit must be installed.
 Natural Gas 5.0" (127 mm) W.C. Propane Gas 10.0" (254 mm) W.C.
- 2. Gas line connecting to appliance must be $^3\!4$ " diameter or larger. If flexible connectors are used, the inside diameter must be the same as the $^3\!4$ " iron pipe.
- An adequate ventilation system is required for Commercial Cooking Equipment (NFPA No. 96). Information may be obtained by writing to the National Fire Protection Association, Batterymarch Park, Quincy, MA 02169.
- These units are manufactured for installation in accordance with National Fuel Gas Code, ANSI-Z223.1/NFPA #54 (latest edition). Copies may be obtained from The American Gas Association, Accredited Standards Committee Z223 @ 400 N. Capital St. NW,

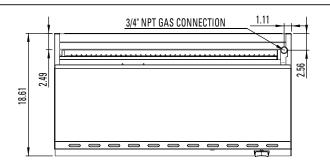
Washington, DC 20001, or the Secretary Standards Council, NFPA, 1 Batterymarch Park, Quincy, MA 02169-7471.

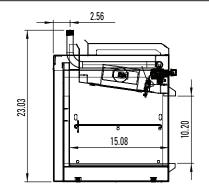
NOTE: In The Commonwealth of Massachusetts

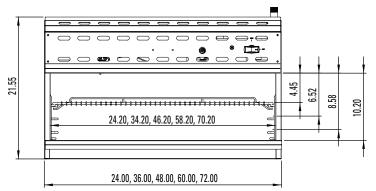
All gas appliances vented through ventilation hood or exhaust system equipped with a damper or with a power means of exhaust shall comply with 248 CMR.

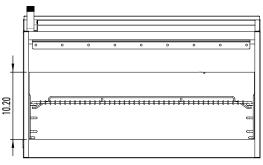
5. Clearances:	Combustible	Non-Combustible
Rear	2"	0"
Sides	20"	0"
Bottom	10"	4"

6. This appliance is manufactured for commercial installation only and is not intended for home use.









REAR VIEW - PASS THROUGH MODELS

MODEL	WIDTH	DEPTH	OVERALL HEIGHT*	INTERIOR DIMENSIONS (W x D x H)	NO. OF BURNERS	TOTAL BTU/HR	NO. OF PANS	APPROX. SHIP. WT.
WICM24	24"	18.61"	23.03"	24.20" x 15.08" x 10.20"	1	20,000	1	175 lbs./79 kg
WICM36	36"	18.61"	23.03"	34.20" x 15.08" x 10.20"	1	30,000	1	250 lbs./113 kg
WICM48	48"	18.61"	23.03"	46.20" x 15.08" x 10.20"	2	40,000	2	303 lbs./137 kg
WICM60	60"	18.61"	23.03"	58.20" x 15.08" x 10.20"	2	50,000	2	375 lbs./170 kg
WICM72	72"	18.61"	23.03"	70.20" x 15.08" x 10.20"	2	60,000	2	440 lbs./200 kg

^{*}These are nominal dimensions and can vary by +5.75" with adjustable legs.



P.O. Box 696 Louisville, KY 40201 Toll-free: 1-800-814-2028 Local: 502-778-2791 Quote & Order Fax: 1-800-444-0602

